

# WELCOME TO THE BACKYARD...

Commence of the last of the la	The second secon	
	THE PROPERTY OF THE PARTY OF TH	
		CECE GOOD
Welcome to Rochester Concrete Products	5 11110	
Getting Started/Planning Guide		
KolorLast Pavers	25	
Warranty		57
	Classic 6 and 8 Walls	67
PAVERS	Classic 8 Chiseled Face Wall	68
Livino	Classic Colonial 6 and 8 Walls	
		73
American Brick Paver	Contemporary Garden Wall	63
Barrington Paver 3	Riverland Walls	62
Broadmour Pavers	35 Pecon Wall	
Broadmour Plank Pavers	Rosetta Walls	70-71
Colonial Paver	Sapphire Wall	72
Flagstone Paver	Stolleyate Wall	
Holland/Holland-Eco Pavers	5.5	56
Lamont Paver4	49 Village 6 Wall	59
Mezzano Paver		
Minnetonka Paver		
Serano Paver	" TYLL GAO!	
	Antique Travertine Landscape Tiles	A STATE OF THE STA
	Barn Plank Landscape Tiles	24-25
	Chiseled Steps	
	Coping	31
	State Landscape Tiles	



The information presented here has been prepared for the benefit of customers interested in Rochester Concrete Products, it was reviewed carefully prior to publication. Rochester Concrete Products assumes no liability for its accuracy or completeness. Final determination of the suitability of any information or material for the use contemplated, or for its manner of use, is the sole responsibility of the user. Not all products available in all areas.

# OUTDOOR LIVING

# 

- Grand Island Bar Series Kits .....
- Victorian Fireplace Kit ....
   Waterfall Kits .....
- Wood-fired Outdoor Oven .

# ACCESSORIES

Bullnose/Coping	79
Chiseled Caps and Tops	77
Chiseled Steps	74
Edgers	83
Grand Step	75
Mini Cap	73
Rosetta Steps	70
Stepping Stones	81
Universal Caps	65
Steps (Chiseled, Grand, Barn Plank, Travertine)	72-73
Wet Cast Fire Dit Kits	56-57











Pedestrian Traffic Only

Vehicular Traffic Safe KolorLast Protected Eco-Friendly Permeable





# We are the preferred manufacturer and distributor of distinctive hardscape materials and supplies.

Since 1914, Rochester Concrete Products<sup>™</sup> and its sister companies have been refining the art and science of interlocking concrete products. Rochester Concrete Products is recognized throughout North America for creating landscape products rich in texture, full of character and manufactured with the highest quality at an affordable price. For these reasons, Rochester Concrete Products is the professional's first choice.

There are many landscape materials in the marketplace to choose from, and only Rochester Concrete Products delivers the peace of mind you can trust.

Our products are rare because they combine beauty, durability and affordability. Rochester Concrete Products manufactures and distributes world leading brands: Necessories Outdoor Living Kits, Silver Creek Stoneworks, Rockwood Retaining Walls, Interlock Concrete Products, Rosetta Wall Systems, Keystone Retaining Wall Systems, Recon Retaining Walls and Alliance Gator polymeric sands, sealers and cleaners and many more landscape accessories and components.

Whether you're looking for an outdoor space complete with fireplace and dining table or a retaining wall to expand and support a backyard, this comprehensive catalog is a design gallery. There aren't enough pages to tell our entire story, so we invite you to visit www.rochestercp.com or scan the QR code to view more inspirational and award winning landscapes.







The endless combinations of products available can make the selection process challenging. To simplify the task, follow these four design considerations when choosing materials for your backyard design.

- **1. Style –** Style includes the shape, size and surface detail of a paver, slab, tile or wall. Choose a style that best suits the application and complements your surrounding architecture and expresses your personal flair.
- 2. Color Whether you prefer a solid color, a blend or a combination of styles, shapes and colors, find one that complements or contrasts your roofing, siding or stonework. Also consider what furniture and decor, plantings and sealers will do to create the colors you'll always appreciate.
- **3. Pattern –** Start by finding examples of landscapes and patterns you like, and share them with your landscape professional. An experienced pro can help you with your design process, budget, product selection, construction and maintenence.
- **4. Detail -** Nothing completes a hardscape area like adding beautiful accents of inlays, caps/tops and borders. Use combinations of contrasting styles, color or patterning to create lasting flair for your outdoor living space.

Before planning your landscape project, check with your local zoning commission for building restrictions and required construction permits. Always call 811 before you dig.



# Use this simple guide to help you and your landscape professional create an attractive and comfortable landscape you will enjoy everyday.

### The real benefits of landscaping

Curb appeal – it's the best way to make a good first impression. Most homeowners agree, spending over \$45 billion on professional lawn and landscape services annually. Gardening has become America's #1 pastime, with over 80% of all households participating.

#### What does this mean to you?

A well designed landscape does more than bring increased value to your home, it brings energy savings as well. More importantly, quality landscaping brings you endless days of enjoyment.

So follow the number one trend in the country and bring the indoors out by adding a raised patio, fire pit or an outdoor kitchen. Regardless of what you do, the enjoyment of the outdoors will reduce your stress and add real value to your home.

#### Just follow these five simple planning steps:

- 1) Do your homework
- 2) Make a list
- 3) Make a budget
- 4) Sketch your design
- 5) Hire a qualified landscape contractor

#### 1) Do your homework

Visit our website, Facebook or Instagram pages to see backyard patio plans, photos, ideas and MORE! The more ides you have of hardscape materials, plants, accents and furniture – the better

#### 2) Make a list

Make a list of things you like and dislike. If mowing the lawn or weeding a flower garden isn't for you, make note of it. Do you prefer rocks vs. mulch? Do you love flowers, but dread replanting every year? Highlight your interests below and share them with your landscape pro.

	Like	Dislike	Maybe
Modern			
Natural			
Relaxation / Quiet			
Maintenance-free			
Entertaining / Active			
Matches Homes Architecture			
Open and Spacious			
Privacy and Shade			
Eco-friendly / Energy Saving			
Outdoor Kitchen			
Outdoor Living Room			
Accent Lighting			
Fire Pit			
Fireplace			
Flower Garden			
Water Feature / Pond			
Paver Patio			
Walkways			
Sound System			

#### 3) Make a budget

When budgeting, plan to invest about 7-10% of your home's value. A more elaborate backyard sanctuary may require 15 to 20%. Much of what you will spend depends on how long you plan to stay in your home. If you plan to stay for more than ten years, 15 to 20% will give you the enjoyment you desire for years to come.

Homes Value \$	X	%
=	(Your land	dscaping budget)

#### 4) Sketch your design

Take out a pencil and paper and start at the beginning. Sketching will help you discover your likes and dislikes and make your landscaping process much easier.

#### 5) Hire a qualified landscape contractor

If you're not quite the weekend warrior to tackle your own landscape construction, start talking to the professionals. Landscape pros are invaluable assets for their design expertise, product knowledge and construction methods.

# When it's time to choose products, be sure you ask your landscaping professional

There are countless pavers, slabs and landscape tiles to choose from, the same goes for retaining wall blocks. Knowing what products are best suited for a particular landscape application is crucial. For example, pavers designed for heavy vehicle traffic are not good choices for small patios or walkways. And with retaining walls, a heavy-duty wall system probably isn't the right product for use as a small garden wall.

# There's no better way to select material than to see and touch the real thing

Visit a Rochester Concrete Products distributor/dealer to touch and see actual samples in the colors you like. If you can't visit a dealer showroom where outdoor living products are displayed, ask your landscape contractor to get samples gathered for your consideration. Always refer to actual product samples when making color selection.



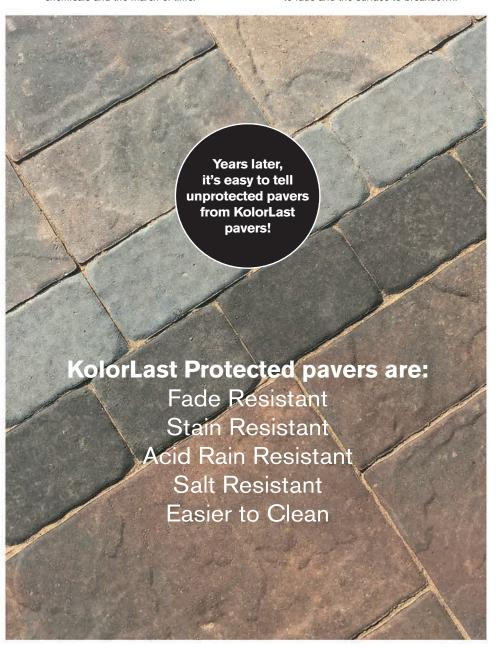




KolorLast helps protect pavers from the destructive effects of wear, sun, salt, lawn chemicals and the march of time.



Unprotected pavers will allow UV, dirt and chemicals to penetrate the surface, causing color to fade and the surface to breakdown.



# Our pavers have to live up to the damaging effects of time, Mother Nature and decades of use and abuse.

### KolorLast is serious protection

Concrete treated with KolorLast is highly resistant to the harmful effects of salt, chemical and acid rain exposure. Another KolorLast benefit is it's much easier to remove liquid/food spills and rust marks—minimizing or preventing stains altogether.

#### What is KolorLast?

The KolorLast manufacturing process is a simple chemical reaction between two compounds. First, a special mixture of cement, aggregates, water and a proprietary chemical additive are mixed into drymix concrete that is pressed into molds with extreme heat and pressure. Second, as pavers are demolded, a proprietary water-based solution is sprayed on the surface where a chemical/molecular reaction creates the KolorLast protective layer. This new protective compound penetrates into the surface of the paver three to five millimeters deep. It can only be removed with heavy abrasion/wear.

# Watch the acid test video


34% hydrochloric acid is poured on an untreated paver, and two KolorLast treated pavers—one six months old, the other four years old. After 30 seconds, the acid had little effect on the KolorLast treated pavers, while the untreated sample is visibly damaged.


www.rochestercp.com/KolorLast


KolorLast protected pavers are available only at Rochester Concrete Products.













































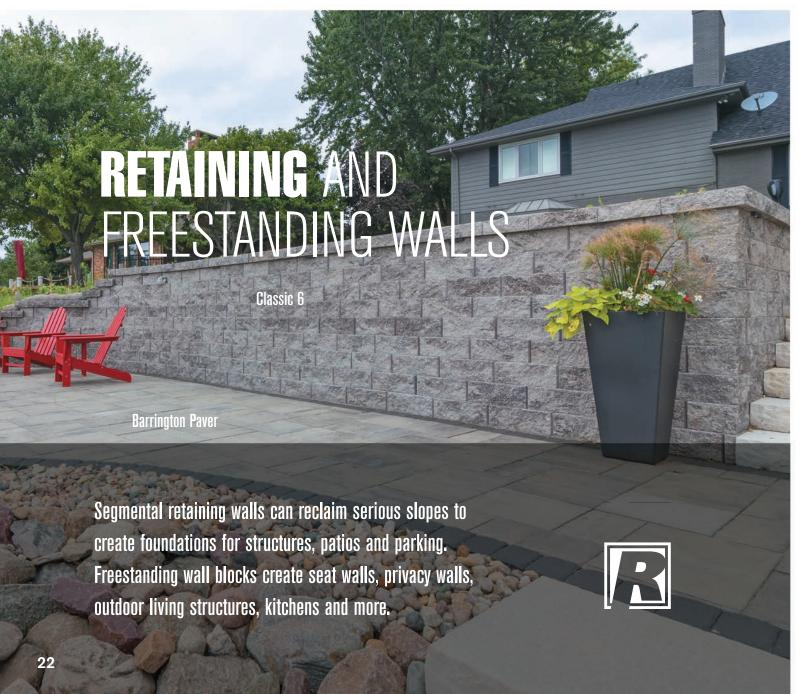


































# BARN PLANK LANDSCAPE TILES






**Mahogany** with protectant brown/black




**Weathered Gray** with protectant gray/black




- Deep splits, detailed grain top & sides
- For patios, paths, pool decks, caps and overlays
- Will never rot or warp
- Matching Step, Garden Wall and Fire Pit Kit

### Palletized separately:

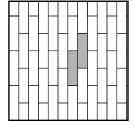
- 15.5" W x 9.75" Ď x 2" H (S)
- 23.375" W x 9.75" D x 2" H (M)
- 35" W x 9.75" D x 2" H (L)



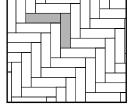
Pattern 1 S = 20.9% M = 31.6% L = 47.4%



Pattern 2 S = 20.9% M = 31.6% L = 47.4%




**Pattern 3** L = 100%



Pattern 4 L = 100%







# ANTIQUE TRAVERTINE LANDSCAPE TILES





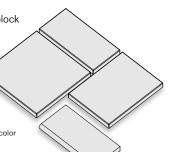
- Three sizes w/eighteen unique faces
- Natural travertine top and sides, honed surface, soft radius edges
- No spacers, easily gapped
- For patios, paths, pool decks, caps and overlays

Matching Step and Garden Wall blockMatching Fire Pit Kit

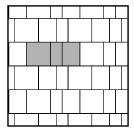
# Palletized separately: - 12" W x 24" D x 2" H

- 18" W x 24" D x 2" H
- 24" W x 24" D x 2" H
- 12" W x 24" D x 2" H (coping)


Refer to actual product samples when making color selection.



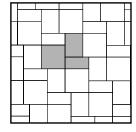




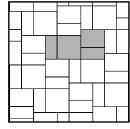
Pattern 1 24 x 12" = 22.26% 24 x 18" = 33.33% 24 x 24" = 44.4%



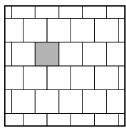
Pattern 2 24 x 24" = 100%



Pattern 3 24 x 12" = 22.26% 24 x 18" = 33.33% 24 x 24" = 44.4%





Pattern 4 24 x 12" = 36.2% 24 x 18" = 27.3% 24 x 24" = 36.5%




Pattern 5 24 x 24" = 100%

Slate's rich texture comes from actual stone quarried in the Northeastern U.S.A., where stone craftsmanship dates back to the early 1700's.

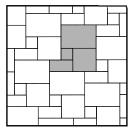





Pattern 1 12 x 12" = 14% 24 x 12" = 29% 24 x 24" = 57%



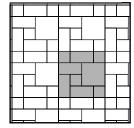
Pattern 2 12 x 12" = 14% 24 x 12" = 29% 24 x 24" = 57%



Pattern 3 12 x 12" = 7.69% 24 x 12" = 15.39% 24 x 24" = 30.77% 24 x 36" = 46.15%



Pattern 4
12 x 12" = 11.1%
24 x 12" = 11.1%
24 x 24" = 44.4%
24 x 36" = 33.3%



Pattern 5 12 x 12" = 25% 24 x 12" = 50% 24 x 24" = 25%



# SLATE LANDSCAPE TILES



**Bluestone** charcoal/light charcoal



Cream white/sandstone



Fond du Lac gray/charcoal/sandstone

- Detailed slate top, chiseled sidesNo spacers, easily gapped

- Lays quickly, patterned or random
  For paths, patios, pools, caps and overlays
- Unique 24" x 36" XL slabMatching coping

- Palletized separately: 12" W x 12" D x 1.5" H
- 12" W x 24" D x 1.5" H 24" W x 24" D x 1.5" H
- 24" W x 36" D x 1.5" H (XL)
- 14" W x 14" D x 1.5" H (coping)

Refer to actual product samples when making





# **BROADMOUR PLANK PAVER**








Cascade gray/charcoal



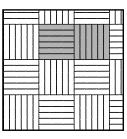
Natural gray




Onyx



Running Bond



Parquet

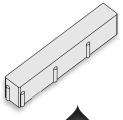


Herringbone


- Smooth top, squared face
  Small auto-spacer
  For patios, paths and pool decks
  High flow rate eco/permeable

One size: - 18" W x 3" D x 4" H

Refer to actual product samples when making color selection.color selection.














# **BROADMOUR PAVERS**







- Smooth top, squared faceChamfered edge
- Small auto-spacer
- For patios, paths, pool decks and drives

## **Broadmour 6cm** (separate pallets)

- 6" W x 12" D x 2.375" H 12" W x 12" D x 2.375" H
- 12" W x 24" D x 2.375" H
- 24" W x 24" D x 2.375" H

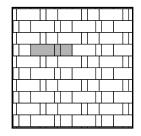
Refer to actual product samples when making color selection. Plank and larger sizes not suitable for vehicular applications.

Cascade gray/charcoal


Natural gray

Onyx






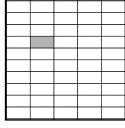
**Pattern 1** Small = 14.3% Medium = 28.57% Large = 57.14%



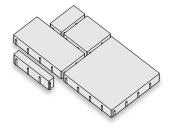
Pattern 2 Medium = 100%



Pattern 3 Large = 100%



Pattern 4 Large = 100%





## **BARRINGTON PAVER**



Antique Brown brown/charcoal/desert buff



**Beechwood** brown/charcoal/buff



**Bluestone** gray/brown/charcoal



Cascade gray/black



**Santa Fe** gray/sandstone/brown



Brown\*



Buff\*



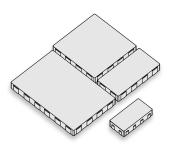
Onyx\*

- Smooth top, squared face
- Chamfered/irregular edge
- · Small auto-spacer
- For patios, paths and pool decks

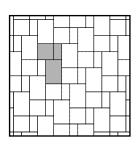
Refer to actual product samples when making color selection.

Three-piece, one-pallet system:

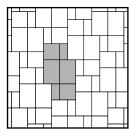
- 8" W x 16" D x 2.375" H (S)
- 16" W x 16" D x 2.375" H (M)
- 24" W x 16" D x 2.375" H (L)
- \* Solid colors all on separate pallets:
- 6" W x 12" D x 2.375" H



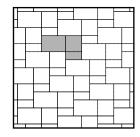
Pattern 1 S = 16.6% M = 33.33% L = 50.7%




Pattern 2 S = 16.6% M = 33.33% L = 50.7%



Pattern 3 S = 16.6% M = 33.33% L = 50.7%



Pattern 4 S = 16.6% M = 33.33% L = 50.7%



Herringbone 6 x 12 = 100%



### MINNETONKA PAVER



**Antique Brown** brown/charcoal/desert buff



**Beechwood** brown/charcoal/buff



**Bluestone** gray/brown/charcoal



Cascade gray/black



Santa Fe gray/sandstone/brown



Brown\*

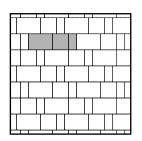


Buff\*

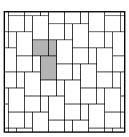


Onyx\*

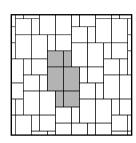
- Slate texture top, squared face
- Chamfered/irregular edge
- Small auto-spacer
- For patios, paths and pool decks
- Three-piece, one-pallet system:
- 8" W x 16" D x 2.375" H (S)
- 16" W x 16" D x 2.375" H (M) 24" W x 16" D x 2.375" H (L)
- \* Solid colors all on separate pallets:
- 6" W x 12" D x 2.375" H



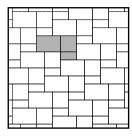
Pattern 1 S = 16.6% M = 33.33% L = 50.7%



Pattern 2 S = 16.6% M = 33.33% L = 50.7%



Pattern 3 S = 16.6% M = 33.33% L = 50.7%



Pattern 4 S = 16.6% M = 33.33% L=50.7%



Refer to actual product samples when making color selection.



### SERANO PAVER



Antique Brown brown/charcoal/desert buff



Beechwood brown/charcoal/buff



**Bluestone** gray/brown/charcoal



**Cascade** gray/black



**Santa Fe** gray/sandstone/brown



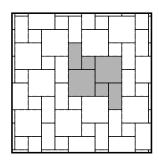
Brown\*



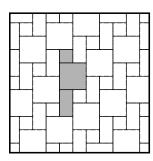
Buff\*



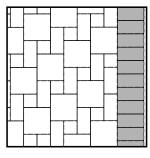
Onyx\*



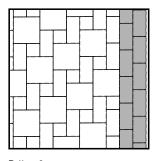
Pattern 1 S = 14% M = 29% L = 57%



Pattern 2 S = 14% M = 29% L = 57%



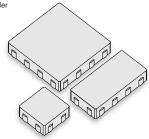
Pattern 2 Solder Course Border



Pattern 2 Double Sailor Border

- Smooth top, contemporary style
- Chamfered, irregular edge
- Auto spacers, wider joint
- Lays quickly, patterned or random
- Suitable for vehicular applications
- Three-piece, one-pallet system:
- 6" W x 6" D x 2.375" H (S)
- 6" W x 12" D x 2.375" H (M) - 12" W x 12" D x 2.375" H (L)
- \* Solid colors all on separate pallets
- 6" W x 12" D x 2.375" H

Refer to actual product samples when making color selection.





### **MEZZANO**



**Antique Brown** brown/charcoal/desert buff



**Beechwood** brown/charcoal/buff



**Bluestone** gray/brown/charcoal



Cascade gray/black



gray/sandstone/brown



Brown\*



Buff\*

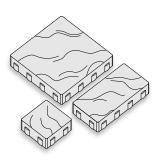


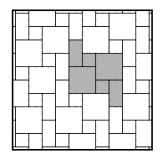
Onyx\*

- Textured slate top
- Chamfered, irregular edgeAuto spacers, wider joint
- Lays quickly, patterned or randomSuitable for vehicular applications

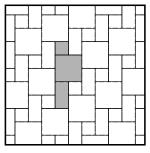
#### Three-piece, one-pallet system:

- 6" W x 6" D x 2.375" H (S)
- 6" W x 12" D x 2.375" H (M)
- 12" W x 12" D x 2.375" H (L)
- \* Solid colors all on separate pallets 6" W x 12" D x 2.375" H

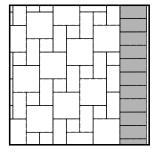




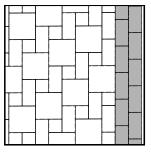
Pattern 1 S = 14% M = 29% L = 57%



Pattern 2 S = 14% M = 29% L = 57%



Pattern 2 Solder Course Border



Pattern 2 Double Sailor Border



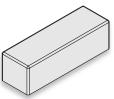




Buff Brown



# **AMERICAN BRICK**





- Subtle textured surface, radius edges and corners
  No auto spacer, tight joints
  Ideal for accents, banding, borders and edging

One size, multiple unique faces: - 2.5" W x 8" D x 2.375" H





Onyx





# **COBBLE STONE**



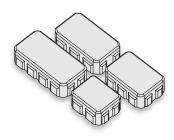
**Moonlight Gray** charcoal/natural



**Beechwood** brown/charcoal/buff



Onyx



- Texture top, irregular edgeFor patios, paths and drivesHigh flow rate, eco/permeable

- Four-piece, one-pallet system: 7.125" W x 5.875" D x 3.125" H
- 8.875" W x 5.875" D x 3.125" H
- 10.375" W x 5.875" D x 3.125" H - 11.875" W x 5.875" D x 3.125" H

Colors shown with wet-look sealer. Refer to actual product samples when making color selection.









## LAMONT PAVER



brown/charcoal/desert buff



**Beechwood** brown/charcoal/buff



Santa Fe gray/sandstone/brown

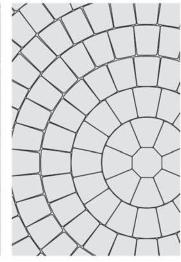


Sierra Gray charcoal/desert buff










Brown\*

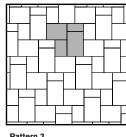
Desert Buff\*

Onyx\*


Pattern 1 4 x 8" = 20% 6 x 8" = 30%  $10 \times 8'' = 50\%$ 




Pattern 2 4 x 8" = 12% 6 x 8" = 19% 10 x 8" = 31% 12 x 8" = 38%



Pattern 3 4 x 8" = 12% 6 x 8" = 19% 10 x 8" = 31% 12 x 8" = 38%



Pattern 4 6 x 8" = 45% 10 x 8" = 55%

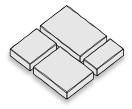


Pattern 5 4 x 8" = 29% 10 x 8" = 71%

- Tumbled/aged appearance
- No spacers; strong joint
- For patios, paths and drives
- Matching circle kit

Colors shown with wet-look sealer. Refer to actual product samples when making color selection.

- Four sizes on separate pallets:
- 4" W x 8" D x 2.375" H\* 6" W x 8" D x 2.375" H\*
- 10" W x 8" D x 2.375" H
- 12" W x 8" D x 2.375" H











### **COLONIAL PAVER**



**Antique Copper** red/charcoal/buff

Brown\*



**Beechwood** brown/charcoal/buff



**Moonlight Gray** charcoal/natural














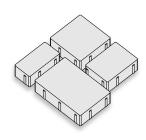
- Smooth/dimpled top, smoother edge
- Small auto-spacer
- For patios, paths, pool decks and drives

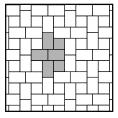
Buff\*

• Matching circle kit

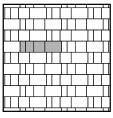
Colors shown with wet-look sealer. Refer to actual product samples when making color selection.

- 6.3" W x 3.15" D x 2.375" H (Half square)
- 6.3" W x 6.3" D x 2.375" H (Square)
- 6.3" W x 4.65" D x 2.375" H (3/4 square)\*
- 6.3" W x 9.45" D x 2.375" H (Rectangle)\*
- \* All sizes and solid colors on separate pallets

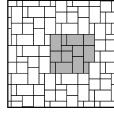




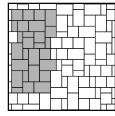
Pattern 1 Square = 25% Rectangle = 75%



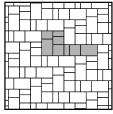
Pattern 2 Half square = 13.37% 3/4 square = 19.75% Square = 26.75% Rectangle = 40.13%



Pattern 3 Half square = 14.81% Square = 29.63% Rectangle = 55.56%



Pattern 4 Half square = 14.55% Square = 36.36% Rectangle = 49.09%



Pattern 5 Half square = 13.37% 3/4 square = 19.75% Square = 26.75% Rectangle = 40.13%







### **HOLLAND & HOLLAND-ECO PAVERS**



**Antique Copper** red/charcoal/buff



Beechwood\* brown/charcoal/buff



**Moonlight Gray** charcoal/natural



Rosewood red/charcoal









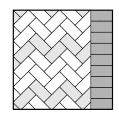











Onyx with KolorLast

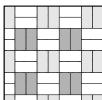


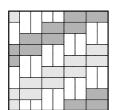
**Brown** 













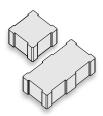
#### Holland (6cm)

- Larger than typical Hollands
- Smooth top, beveled edge
- · Small auto-spacer
- For patios, paths, pool decks and drives

Buff

One size in seven colors shown: - 8.5" W x 4.25" D x 2.375" H

Colors shown with wet-look sealer. Refer to actual product samples when making color selection.



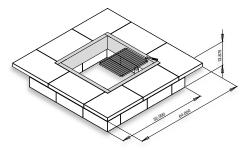
#### Holland-Eco (8cm)

- Wide auto-spacer; high flow rate eco/permeable
- Ideal for vehicular applications
- Machine layable (available without squares)Eco-friendly high flow rate permeable

- Two sizes (configurable layers):
   4.875" W x 4.875" D x 3.125" H
- 9.75" W x 4.875" D x 3.125" H



# TRAVERTINE GARDEN WALL



#### **Travertine Fire Pit Kit**

- Two block courses plus cap
  Four-piece heavy guage steel insert protects block
  Optional, removable swivel cooking grate

**Travertine Step** - 48" W x 18" D x 5.75" H





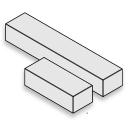




## BARN PLANK GARDEN WALL

Barn Plank Wall

- 40" W x 8" D x 6" H - 20" W x 8" D x 6" H



#### **Barn Plank Fire Pit Kit**

- Four-piece heavy guage steel insert protects block
- Optional, removable swivel cooking grate







Mahogany



**Weathered Gray** 



## **VINTAGE 6 WALL**



Cascade gray/charcoal



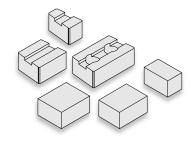
**Beechwood** brown/charcoal/buff



**Bluestone** gray/brown/charcoal



Santa Fe gray/sandstone/brown



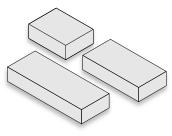
- Tumbled, aged appearance
  Vertical, freestanding or retaining walls
  Builds straight or 8' radius without cutting
  Cap with 4" Universal, 3" Universal, 13" Tumbled, Riverland or Chiseled cap
- Three-piece system on one pallet

- 6" W x 10" D x 6" H (small) 12" W x 10" D x 6" H (medium) 18" W x 10" D x 6" H (large) 12" W x 9" D x 6" H (pillar/corner block) 6" W x 10" D x 6" H (small end block) 12" W x 10" D x 6" H (large end block)

Refer to actual product samples when making color selection.



### CONTEMPORARY GARDEN WALL



Three-piece, one pallet system builds vertical, freestanding garden/retaining walls, planters, seat walls and outdoor living features.



- 18 x 9 x 4" H - 24 x 9 x 4" H



Cascade w/Onyx gray/charcoal



**Beechwood w/Onyx** brown/charcoal/buff







## STONEGATE RETAINING WALL




**Beechwood** brown/charcoal/buff



**Bluestone** gray/brown/charcoal



Santa Fe gray/sandstone/brown



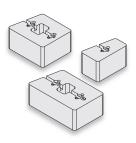


- Tumbled, aged appearance Strong and versatile drystack/pin connection method
- Vertical or adjustable setback
- Cap with Lakeland or Chiseled Cap

Three-piece , one pallet system:

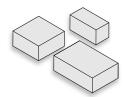
- 6" W x 10" D x 6" H
- 12" W x 10" D x 6" H
- 16" W x 10" D x 6" H

Refer to actual product samples when making

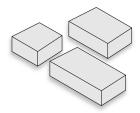


Stonegate requires two shouldered pins per unit.

- Extremely versatile systems build vertical, freestanding retaining walls and outdoor living features
- Cap with 3" or Chiseled Cap




- **Lakeland** (square units):
   Builds straight walls and 90° corners
- Available tumbled
- Available smooth (large only)
- 4" W x 8" D x 4" H (small) 8" W x 8" D x 4" H (medium) 12" W x 8" D x 4" H (large)



#### Riverland (angled units):

- Builds 8' radius walls without cutting
- Available tumbled only
- 8" W x 8" D x 4" H (small)
- 12" W x 8" D x 4" H (medium) 16" W x 8" D x 4" H (large)





# LAKELAND AND RIVERLAND RETAINING WALLS



**Beechwood** brown/charcoal/buff



**Bluestone** gray/brown/charcoal



Cascade gray/charcoal



Onyx (avail. non-tumbled large)




**Santa Fe** gray/sandstone/brown









### CLASSIC COLONIAL 6 AND 8 RETAINING WALLS



**Bluestone** gray/brown/charcoal



Sandstone/Brown



**Santa Fe** gray/sandstone/brown

- Multi-unit appearance, rustic face
- Efficient to build
- · Strong and versatile
- Matching base, corner and half blocks
- Cap with 4" Universal, 3" Universal or Chiseled Cap
- 18" and 6/12" faces on separate pallets

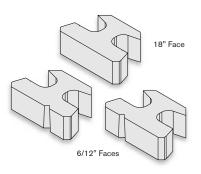
Refer to actual product samples when making color selection.

#### **Classic Colonial 6**

- 18" W x 12" D x 6" H
- 0.75" setback

#### Classic Colonial 8

- 18" W x 12" D x 8" H
- 1.0" setback
- Special order







# **CLASSIC 6 AND 8 RETAINING WALLS**

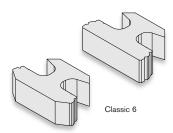


**Brown** 

Bluestone gray/brown/charcoal



Charcoal



Gray

Sandstone





Santa Fe gray/sandstone/brown

Sandstone/Brown



- Straight or beveled face options Efficient to build, one-unit system
- Strong and versatile

Classic 8

Matching base, corner and half blocks
Cap with 4" Universal, 3" Universal or Chiseled Cap



- 18" W x 12" D x 6" H
- 0.75" setback
- Not available in Brown

#### Classic 8

- 18" W x 12" D x 8" H
- 1.0" setback
- Not available in Bluestone, Charcoal or Santa Fe

Refer to actual product samples when making color selection.



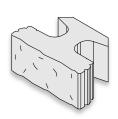
## **CLASSIC 8 CHISELED FACE WALL**



gray/brown/charcoal



Santa Fe gray/sandstone/brown





- The look of handcrafted stone
- Efficient to build, one-unit system
- Strong and versatile
- Matching base and corner blocksCap with 3" or 4" Universal or Chiseled Cap

One size, 0.5" setback:

- 18" W x 12" D x 8" H

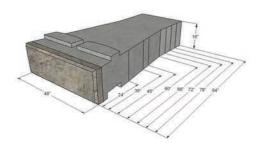
Refer to actual product samples when making color selection.







## **RECON RETAINING WALL**






#### ReCon Wall System:

- Stong, wet cast blocks 1,457 to 4,088 lbs.
- 24" to 84" D x 48" W x 16" H
- Regular corner and cap blocks
- Half block (24" or 39" deep)
- Full fence or full high end/cap blocks
- Gray color (stain applied after construction)



Wethered Edge



**Le Sueur County Limestone** 





#### **Irregular Steps**

- Six unique shapes in 5.5" or 7" rise 42" to 60" widths x 17" x 28" depths





### ROSETTA RETAINING WALLS







**Copper Canyon** 

Fond du Lac

**Pacific Gray** 



#### **Kodah Wall**

- Two-sided wet cast blocks create unique garden and freestanding vertical walls
- Strong and versatile retaining wall system

Four sizes on one pallet:

- 12, 21, 30 and 42" lengths x 10.5" D x 6" H

Corner/end block:

- 21" W x 10.5" D x 6" H

#### **Belvedere Wall**

- Strong and versatile retaining wall system with the look of weathered stone
- Two-sided units create vertical pillars, freestanding walls and outdoor features

Six unique shapes, one pallet system:

- 8" x 9", 12" x 9" and 18" x 9" units in 3 and 6" heights

Matching corner/end, pillar cap and kits:

- 15" W x 9" D x (3" and 6" H) (corner/end) 27" W x 27" D x 2.5" H (pillar cap) 24" W x 24" D x 36" H (pillar kit)

- 58" x 14.5" (fire ring kit)

Refer to actual product samples when making color selection.

## SAPPHIRE RETAINING WALL



Sapphire's radius bottom eliminates the need for cleaning courses, saving time and hassle.

- Straight face, smooth top

- Partial cores equal less weight
  Efficient to build, rear-lip system
  Cap with 4" Universal, 3", 13" or Chiseled Cap

Rear lip system, 1" setback:

- 17.25" W x 12" D x 6"



Beechwood brown/charcoal/buff



Cascade gray/charcoal



Gray



Santa Fe gray/sandstone/brown



### COTTAGE STONE RETAINING WALL





- Beveled face creates pleasing garden and low retaining walls, tree rings and planters
- Curved bottom aids fast install
- Cap with mini-cap

Rear lip system, 0.5" setback: - 12" W x 8.5" D x 4" H



Brown








Gray

Sandstone

Sandstone/Brown





## Buff Natural Grand Step • Reversable faces - 48" W x 18" D x 5.75" H Straight split riser on one side. Smooth riser wybevel top on the other.















### CHISELED CAPS

- The look of handcrafted limestone with hewn top and chiseled sides
- Use for pillars, seat/retaining walls, fire rings and custom outdoor features

### a) Fire Ring Cap

- Chiseled outside edge
- 8-piece set
- 10" D x 2.25" H

### b) Straight Wall Caps

- Chiseled two or three sides
- 24" W x 12" D x 2.25" H

### c) Radius Wall Caps

- Chiseled two or three sides
- 18.75" W x 12" D x 2.25" H

### d) Pillar Caps

- Chiseled four sides 25" W x 25" D x 2.25" H
- 30" W x 30" D x 2.25" H

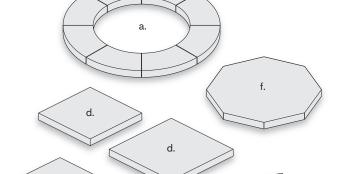
### e) Bar Top

- Chiseled front/back, smooth ends
- Chiseled three sides, smooth end
- 36" W x 48" D x 2.25" H

### f) Octagon Cap

- Chiseled edge 36" W x 6" D x 2.25" H

Refer to actual product samples when making color selection.







**Buff** 








### **BULLNOSE PAVER**

- Designed for treads, coping, seat walls and accents
- Full radius front, smooth top/sidesAlso available in Natural (gray)
- 6" W x 12" D x 2.375" H

Refer to actual product samples when making color selection.












These strong, wet cast reproductions of handcrafted slate and travertine originals are designed for pools, treads and caps.

### **Slate Coping**

- Full radius front, detailed topAvailable in Bluestone, Cream and Fond du Lac
- Matching Landscape Tiles
- 14" W x 14" D x 1.5" H





### **Travertine Coping**

- Available in Ivory and Natural colors
- Full radius front, detailed top
- Matching Landscape Tiles, Garden Wall and Fire Pit Kit
- 12" W x 24" D x 2" H


















### **BULLET** EDGER

Layed end to end, yearly production of Interlock's bullet edger would stretch over 70 miles in length.

One size (larger than typical edges): - 12.25" W x 4" D x 4" H



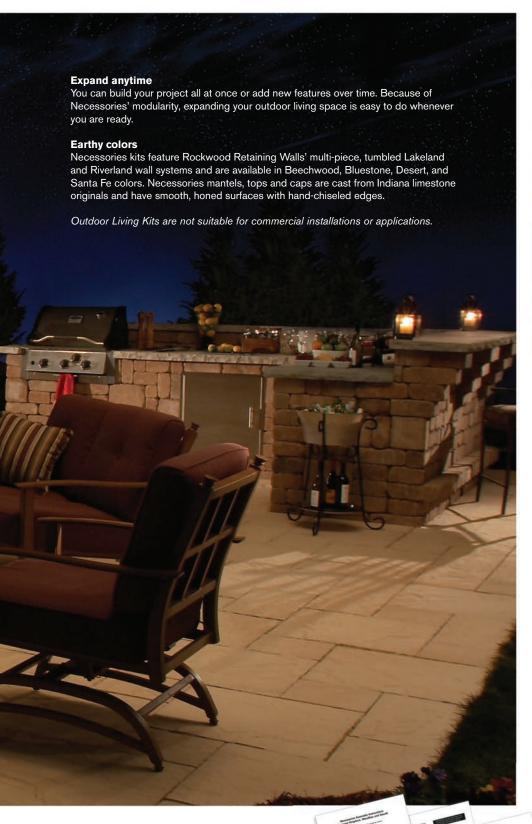






www.outdoorlivingkits.com

### **OUTDOOR LIVING KITS**





**Beechwood** 



**Bluestone** 



**Desert** 



Santa Fe



- Easy-to-read, step-by-step instructions
- Rockwood's multipiece Lakeland block
- Reinforcements and concrete cut to fit
- VOC-compliant adhesive and gloves



The clean lines and simple profile of the Contemporary Fireplace Kit create a backyard centerpiece perfect for homes with sophisticated style. The ventless, stainless steel insert features electronic ignition, glass wind screen and glass bead fire bed.

- Firegear stainless steel gas insert 43,000+ Btu/hr, natural gas or LP
- Electronic ignition
- Stainless steel rear access door
- Optional Hearth Kit

The Grand Fireplace Kit is the perfect centerpiece for your outdoor living room. Its appeal comes from its large profile, universal design and aged appearance. Includes FMI Products Tuscan 36" stainless steel, wood-burning insert, log rack and spark curtain.

- 4' stainless stovepipe chimney
- Spark suppressor cap
- Optional Grand Woodbox Kit, L or R
- Optional Grand Hearth Kit

Kits are not suitable for commercial installations.





# COMPACT FIREPLACE KITS

### **OUTDOOR LIVING KITS**



### The Compact and Colonial Fireplace

Kits are ideal for smaller backyards and patios. Each kit comes complete with 2.25" thick firebrick, ensuring durability and enhancing the overall appearance. Taller and wider, the Victorian Fireplace Kit becomes the focal point in any backyard. Popular for their affordability and

smaller footprints, these fireplaces will generate warm accolades from family and guests for years to come.

- 2.25" fire brick
- Optional Hearth Kit
- Optional Woodbox Kit, left or right side



Manufactured under license from Rockwood Retaining Walls



### **Grand Fire Ring Kit:**

- 48" D x 12" H (31" interior dia.)
- One-piece, heavy gauge, solid steel insert protects block
- Optional Fire Ring Block Layer add layers to increase height
- Optional Fire Ring Cap chiseled edge, eight-piece, in three colors, 2.25" H
- Optional Swivel Cooking Grate removable, heavy steel construction, ADA compliant
- Optional E-Z Access Spark Screen keep ash and sparks inside and debris out, hinged for easy access
- Optional Cover heavy galvanized steel with or without cooking grate slot

Optional removable swivel cooking grate and steel cover.



### Victorian Fire Pit Kit:

- Four-piece, heavy gauge steel insert protects block
- Optional Swivel Cooking Grate

Designed for slab, paver or gravel bases, the **Grand Gas Fire Ring Kit** has both style and convenience.

Smokeless and ashless, it's an ideal alternative for properties with open burning restrictions.

### **Grand Gas Fire Ring Kit:**

- Push-button electronic ignition, 65,000 max BTU/hr
- NG or LP fuel type, thermo-couple auto shut-off feature
- #304 stainless steel construction
- 50 lbs. lava rock
- Optional Fire Ring Cap (chiseled edge, eight-piece, in three colors, 2.25" H)
- Optional Grand Canyon Ceramic Log Set
- Optional Fire Ring Block Layer, add layers to increase height

Optional ceramic log set and fire ring cap.



Kits are not suitable for commercial installations.













www.summersetgrills.com

### Summerset Sizzler Grills: (standard)

- #443 stainless steel construction
- Push-to-turn knob ignition, 3" temp guage
- 12,000 BTU #304 stainless steel burners
- 15,000 BTU infrared back burner
- Natural gas or propane fuel
- Double-lined hood assures optimal airflow
- 8mm cooking grates won't warp or rust
- Easy-clean briquette system for even heat
- 30" double stainless doors

### Pro Sizzler Grills: (upgrade)\*

- + Exterior LED lights
- + 14,000 BTU cast burners
- + Heat zone separators
- + Interior cooking lights
- \* Requires 120 volt electrical

### **Deluxe Rotisserie:** (optional)

#304 stainless steel, heavy-duty motor and 25 lb. capacity





This beautiful stand-alone wood-fired **Outdoor Oven** is sure to be enjoyed for its ease of use and ability to bake delicious entrées, desserts and pizzas in minutes.

- 24" x 24" cooking surface
- Handcrafted in Sicily
- #304 stainless steel construction
- Color: Hammered Copper
- Optional Woodbox/Stand Kit

Every outdoor dining and living room should include functional and attractive furniture.

The Necessories **Dining Table** is easy to maintain, will never blow away in a storm and will outlast all others. The Necessories table fits easily into any outdoor dining room design.

### **Dining Table Kit:**

- 36" W x 96" D (top)
- 30" tall, dining chair height
- · Seats eight easily

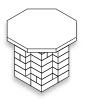
These stylish **Pub and Bistro Tables** are the perfect size for enjoying a cold drink and summertime snacks. The hand-chiseled 36" octagon top adds a distinctive look to any outdoor area.

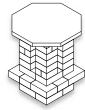
### **Bistro Table Kit:**

• 30" height

### **Pub Table Kit:**

- 42" height
- 4" foot rail















Waterfall kits are easy to build and essentially maintenance-free. These above-ground designs are ideal when in-ground ponds and waterfalls are not suitable. Waterfall kits include all plumbing/connections. Catch basin stones not included.

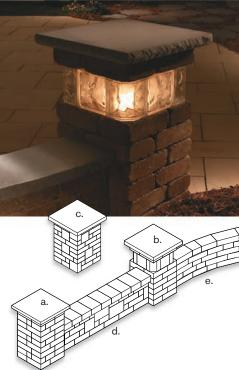
### **Grand Waterfall Kit:**

- 1,350 gph mag drive pump
- 48" half-round basin
- 23" stainless steel spillway
- Optional LED light kit

### **Compact Waterfall Kit:**

- 850 gph mag drive pump
- 26" square basin11" stainless steel spillway
- Optional LED light kit





Pillars can be added to Seat Walls or built as a freestanding landscape feature, such as a property marker or light base.

### a) 20" Pillar Kit

• 2.25" H chiseled cap

### b) 20" Pillar with Glass Kit (lights not included)

- Pittsburgh Corning Premiere 8" glass block
- 2.25" H chiseled cap

### c) 24" Pillar Kit

• 2.25" H chiseled cap

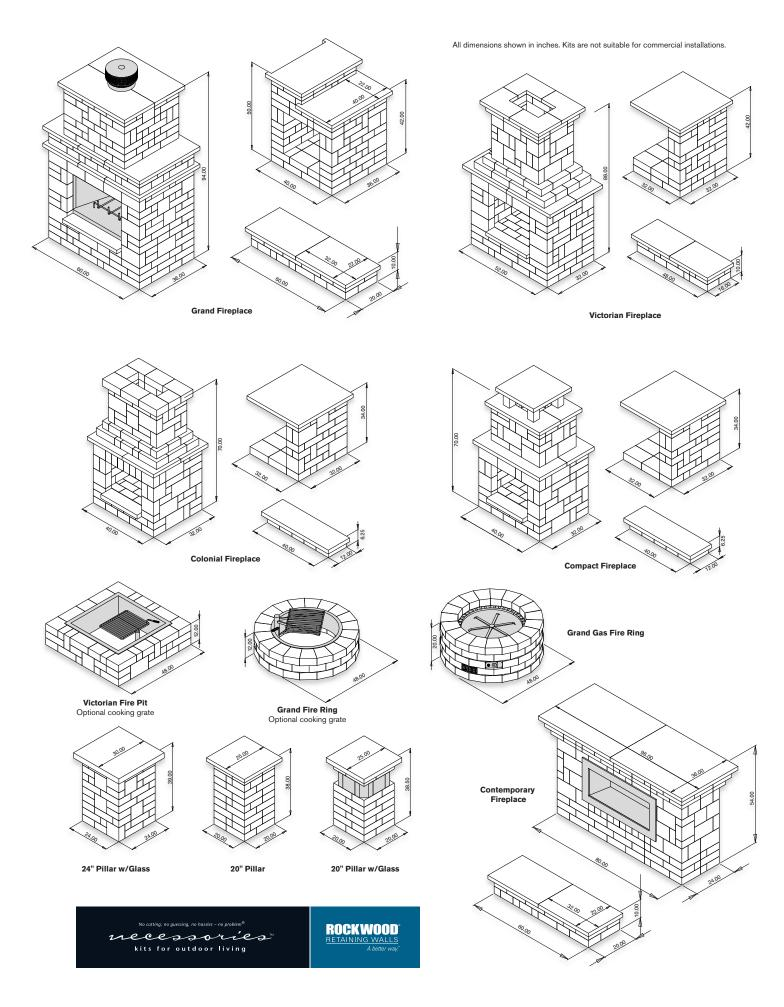
### d) Lakeland Seat Wall Kit

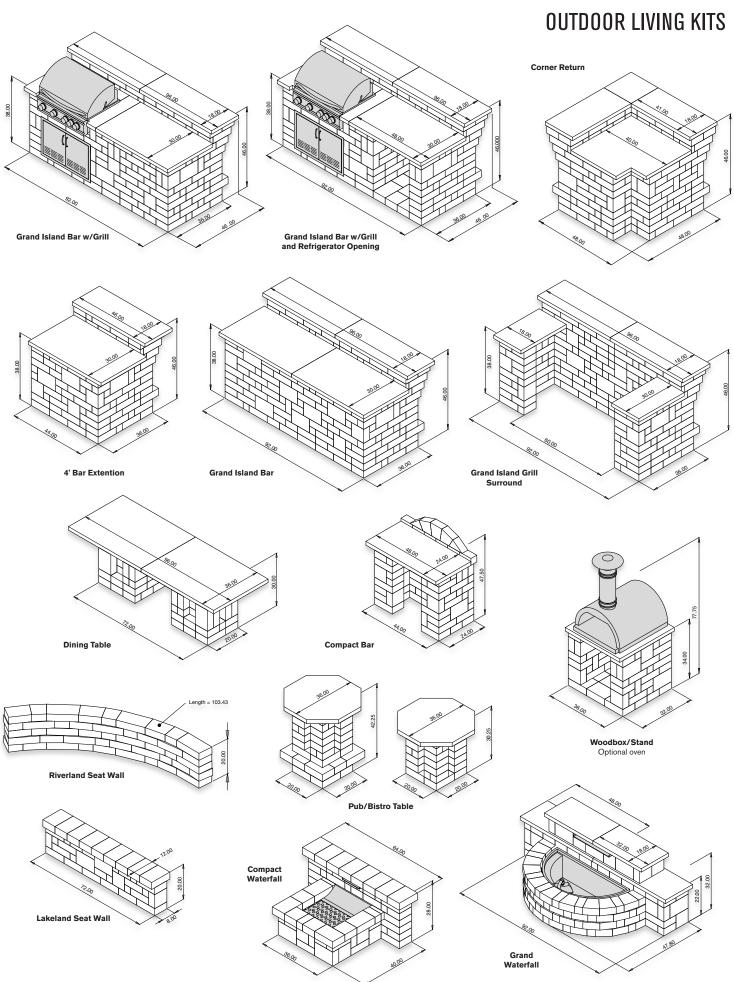
- Creates a 6' straight wall
- · Optional chiseled cap


### e) Riverland Seat Wall Kit

- Creates an 8' radius wall
- · Optional chiseled cap









**Necessories kitchen kits** are a collection of granitetopped cabinets for backyard baking, grilling, dining and entertaining. Elegant, functional and affordable, these quality components and cabinets are ready to assemble in any configuration you can imagine.

### Kitchen cabinet kits with solid granite tops

Granite is an igneous rock formed billions of years ago when magma cooled deep beneath the earth's crust. Nearly as durable as diamond, granite owes its density and hardness to its origins – solidified under extreme pressure deep within the earth. Granite is as durable as it is beautiful; it's not affected by extremes in temperature and under normal conditions, resists etching by knives, household acids and kitchenware. Choose from two granite top colors.

### Besides its beauty, granite is...

- Sanitary when sealed, granite does not harbor bacteria
- Highly resistant to burning or charring from hot pans, appliances, utensils etc.
- 100% natural and non-toxic
- Easily cleaned

### **Earthy cabinet colors**

Necessories kits feature Rockwood Retaining Walls' multi-piece, tumbled Lakeland wall block. Its linear design and aged appearance fit well in landscapes of any style or decor. Choose from three cabinet colors.

Kits are not suitable for commercial installations.



Black Pearl granite



Viscon White granite









### **WOOD-FIRED OVER WOODBOX/STAND** CABINET

### **OUTDOOR LIVING KITS**



### 32" Sizzler Grill Cabinet:

- 48" W x 28" D x 37" H
- 4 main burners, 795 sq. in. cooking surface
- Pro Sizzler option

### 40" Sizzler Grill Cabinet:

- 56" W x 28" D x 37" H
- 5 main burners, 985 sq. in. cooking surface
- Pro Sizzler option

### Summerset Sizzler Grills: (standard)

- #443 stainless steel construction
- Push-to-turn knob ignition
- 3" temp guage
- 12,000 BTU #304 stainless steel burners
- 15,000 BTU infrared back burner
- · Natural gas or propane fuel
- Double-lined hood for optimal airflow
- 8mm cooking grates won't warp or rust
- Easy-clean briquette sys. for even heat
- 30" double stainless doors
- Choice of granite/cabinet colors

### Pro Sizzler Grills: (upgrade)\*

- + Exterior LED lights
- + 14,000 BTU cast burners
- + Heat zone separators
- + Interior cooking lights
- \* Requires 120 volt electrical

### Deluxe Rotisserie: (optional)

- #304 stainless steel
- · Heavy-duty motor, 25 lb. capacity

This beautiful stand-alone wood-fired outdoor oven is sure to be enjoyed for its ease of use and ability to bake delicious entrees, breads, desserts and pizzas in minutes.

### Woodbox/Stand Kit:

- 4.75 cu. ft. of storage
   (16" W x 16" D x 32" H opening)
- Choice of granite/cabinet colors

### Wood-fired Pizza Oven:

- 32" W x 30" D x 40" H
- 24" x 24" cooking surface
- · Handcrafted in Sicily
- #304 stainless steel construction
- · Stainless steel wood caddy
- Stainless steel door
- Reinforced, stainless steel chimney pipe
- Thermometer
- Color: Hammered copper

### **Oven Toolkit Set:**

These Italian made cooking tools for wood-fired ovens will be appreciated for their ease of use and lasting quality. Each handle features a loop for



Scan this QR code to learn about wood-fired cooking, oven use and care.





The Island Cabinet Kit is the centerpiece of your outdoor kitchen. Large enough to seat six adults, with over 28 sq. ft. of surface for prep, dining and entertaining.

- Two easy-glide stainless steel drawers and magnetic-close door
- Choice of granite and cabinet color

### Drop in Sink (optional)

- 15" L x 15" W x 6" D basin stainless sink
- Double handle valve stainless faucet
- Stopper/strainer

### Refrigerator Cabinet Kit

- 24" W x 24" D x 36" H opening
- · Choice of granite and cabinet color

### Refrigerator (optional)

- UL Certified for outdoor use
- #304 stainless steel construction
- 5.5 cu. ft. capacity
- Reversible door with lock and key
- Digital temperature display



### **Smoker Cabinet Kit:**

- 24" W x 24" D opening for your smoker
- · Smoker not included or available

### **Side Burner Cabinet Kit:**

Combine the comfort of an indoor kitchen range with all the benefits of being outside. Specially designed for performance and function, Summerset's double side burner is the perfect addition to your outdoor kitchen.

- #304 stainless steel construction
- Push-to-turn knob ignition
- Two easy-glide stainless steel drawers
- 30,000 Btu/hr solid brass burners
- 19.5" x 10.5" cooking surface

### **Trash Drawer Cabinet Kit:**

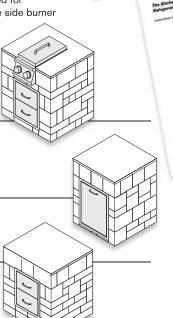
- #304 stainless steel construction
- Easy-glide pullout drawer
- Accommodates a 12-gallon trash can

### **Storage Cabinet Kit:**

- Easy-glide stainless steel drawers
- Fully enclosed stainless steel outside

### Corner Cabinet Kit: (not shown)

• For L-shaped designs or addn'l space






### **Standard Features:**

- Easy-to-read, step-by-step instructions
- Rockwood's multipiece Lakeland block in three colors choices
- Solid granite tops in two color choices
- Reinforcements and concrete precut and sized to fit
- VOC-compliant adhesive and gloves

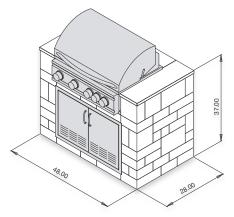
Kits are not suitable for commercial installations.



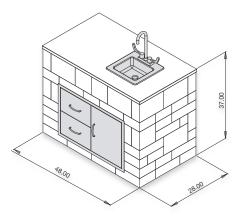




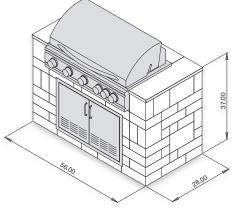
All dimensions shown in inches. Kits are not suitable for commercial use.



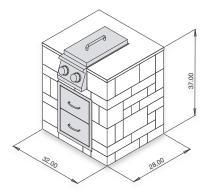
32" Sizzler Grill Cabinet



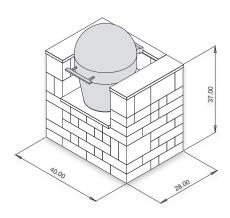
Prep Station Cabinet Optional sink



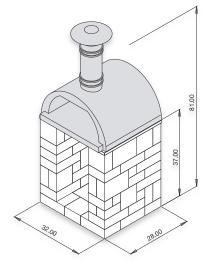
40" Sizzler Grill Cabinet



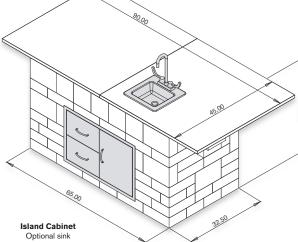
Side Burner Cabinet



Smoker Cabinet Smoker not included



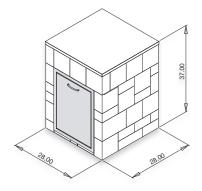
Outdoor Oven Woodbox Cabinet
Optional oven



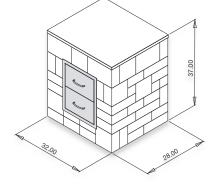


**Corner Cabinet** 

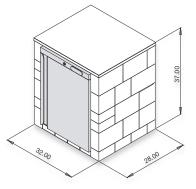
28.00



Trash Cabinet



Two Drawer Cabinet



Refrigerator Cabinet

Our products are designed to withstand the everyday use and abuse that you, time and Mother Nature can

throw at them. Our limited lifetime warranty assures homeowners that what's

meant to last, will last. And if it doesn't, we'll stand behind it.

**IMPORTANT NOTICE:** Read this entire RCP Limited Lifetime Warranty and Limitation of Liability ("Limited Warranty"). It is important that the warranted products be properly installed and maintained in order for them to function successfully throughout the duration of this Limited Warranty. Depending on the product's application, installation guides can be found at www.rochestercp.com. It is also important for your installer to carefully review the technical information, including specifications, for the chosen use of your RCP products as it may be the responsibility of the installer or design engineer to provide independent soil testing, quality assurance inspection, testing, and design services necessary to insure a safe and functional application.

This Limited Warranty applies only to RCP products that are purchased and used as part of Rockwood Retaining Wall Systems installed in owner-occupied single-family homes within the United States, subject to the stated conditions and limitations. This Limited Warranty does not extend to any current or future products distributed, but not manufactured, by RCP. This Limited Warranty applies only to RCP's products and not to the system into which they may be placed. Nor does this Limited Warranty cover to RCP products used in governmental, commercial, or multi-residential applications.

### LIMITED LIFETIME WARRANTY FOR RCP PRODUCTS INSTALLED IN OWNER OCCUPIED SINGLE-FAMILY HOMES AS A PART OF A ROCKWOOD WALL OR HARDSCAPE SYSTEM.

RCP warrants that its products will be free from defects for as long as you own your home. If RCP is given prompt notice of a defect, it shall, at its sole option: (1) repair or replace the defective product(s), or (2) refund the original purchase price of the defective product(s). This Limited Lifetime Warranty is provided only to the owner(s) of the home at the time of purchase and may not be assigned or transferred. In the event the owner(s) sells the home, this warranty automatically converts to a two-year limited warranty affording the same scope of protection and governed by the same conditions, disclaimers and limitations of this Limited Lifetime Warranty. If RCP elects to repair the defect, it shall be responsible for the labor to accomplish the repair. If RCP elects to replace the defective product(s), its obligation is to deliver suitable replacement product to owner's property.

### LIMITATION OF LIABILITY

This Limited Warranty sets forth the maximum liability for our products. IN NO EVENT (INCLUDING WHERE THIS LIMITED WARRANTY IS DEEMED NOT TO APPLY TO THE SALE OR PRODUCT IN QUESTION) SHALL RCP, GLS INDUSTRIES, INC., OR ROCKWOOD RETAINING WALLS, INC. BE LIABLE FOR ANY INCIDENTAL, CONSEQUENTIAL OR SPECIAL DAMAGES RESULTING FROM THE SALE, INSTALLATION OR USE OF ANY RCP PRODUCTS. Some states do not allow the exclusion or limitation of incidental or consequential damages for consumers, so the above limitation or exclusion may not apply to you.

### LIMITATION OF WARRANTY

RCP MAKES NO OTHER WARRANTIES, EXPRESS OR IMPLIED, INCLUDING ANY IMPLIED WARRANTIES FOR MERCHANTABILITY, FITNESS FOR A PARTICULAR PURPOSE OR OTHERWISE.

### DISCLAIMER - WHAT THIS LIMITED WARRANTY DOES NOT COVER

RCP is not responsible for or makes no warranty

- 1. Product failure, loss or damage due to:
  - Normal wear and tear:
  - Damage due to improper handling and repeated or extended contact with chemicals, such as deicers;
  - Products improperly installed or maintained:
  - · Acts of God;
  - Structural settlement, movement or vibration;
  - Products that have not been paid for in full.
- 2. Minor imperfections
  - Minor imperfections that do not affect the product's structural integrity;
  - · Variations in product texture or color;
  - Efflorescence;
  - Minor imperfections in shape, appearance, or dimensions covered by ASTM C1372.

### CONDITIONS OF WARRANTY – WHAT YOU MUST DO TO RECOVER UNDER THIS LIMITED WARRANTY

**Prompt Notice of Defect:** 

Within the warranty period, you must promptly, and in no case more than one (1) year after any defect or other basis of a claim covered by this Limited Warranty is discovered or should have been discovered, notify RCP of the defect. Any claims otherwise covered by this Limited Warranty, but for which RCP did not receive notice of the defect within one (1) year from the time the problem first became known shall be barred.

### LIMITED WARRANTY CLAIM PROCEDURE

Claims under this Limited Warranty may be made in writing to RCP at 7200 N. Broadway, Rochester, MN, 55906. Claims should include the following information:

- Claimant's name, address, and phone number and the installation address (if different);
- A description of the product, purchase price, date and location of purchase, and copies of invoices, if available;
- 3. A description of the defect(s) (photos are required); and
- 4. A brief summary of attempts made to address the concerns.

### NO STATEMENT OF USEFUL LIFE

This Limited Warranty is not a statement of the useful life of any RCP products.

dms.us.51883281.01

### A NOTE ABOUT EFFLORESCENCE

Efflorescence is that white, powdery substance that appears on the surface of concrete and it's a natural occurring process. Efflorescence does not affect the structural integrity or strength of the product and will usually wear off over time, although special cleaners can be used to speed up its removal.

For more information visit www.icpi.org

