

Dakota Stone™

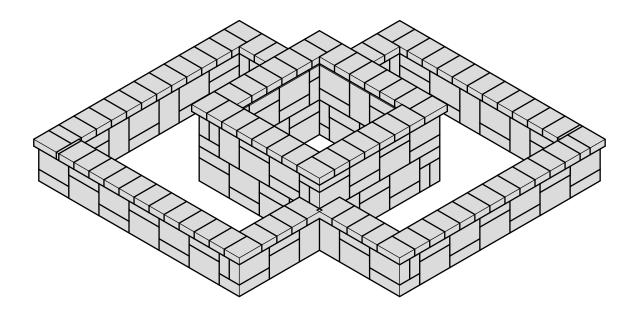
Step by step instructions for assembling RGB-112Q on a prepared surface/base.

BUILD WITH DAKOTA All sizes in this document are approximate.

This set of instructions assumes you are building on a level grade on a level foundation.

hen constructing your project, be sure to keep a ocks level, square, and plumb. Use a four foot vel and check often. Starting on a level

ta Stone



Materials Needed:

180 Dakota Stone™ (4x8x12)

99 6x9 Ledge Rock (36sf)

6 Tubes Adhesive

Tools Needed:

Dead Blow Hammer Caulk Gun 4 Foot Level Torpedo Level Square

BUILD WITH DAKOTA

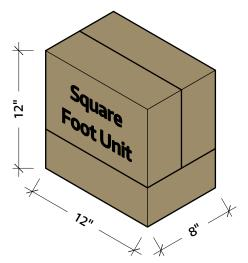
RGB-112Q

Raised Flower Garden

REVISIONS		
	MM/DD/YY	REMARKS
1	06/04/15	2 SKU and QR update
2	//	
3	//	
4	//	
5	//	

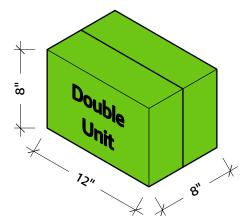
INFO

All sizes in this document are approximate.

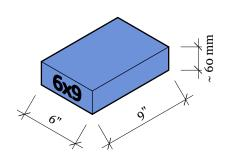


The "Square Foot Unit." consists of three block as shown. By rotating this unit (SFU) we are able to build quickly and easily while keeping bond lines broken up. These will always be shown in a tan color.

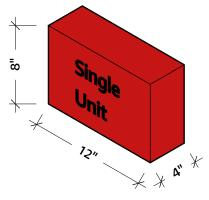
Unit Size Color Key



Sometimes SFUs are broken up or can't be used. The Double Unit is the next preferred unit. Double Units are grouped for strength and speed in construction. They are always represented in green.



6" x 9" Ledge Rock paver. Great to use as a small cap. Always shown in light blue.



The Single Unit is the basis for all the construction, of course. When used in a single or non-standard configuration, you will see Dakota Stone™ depicted in red.

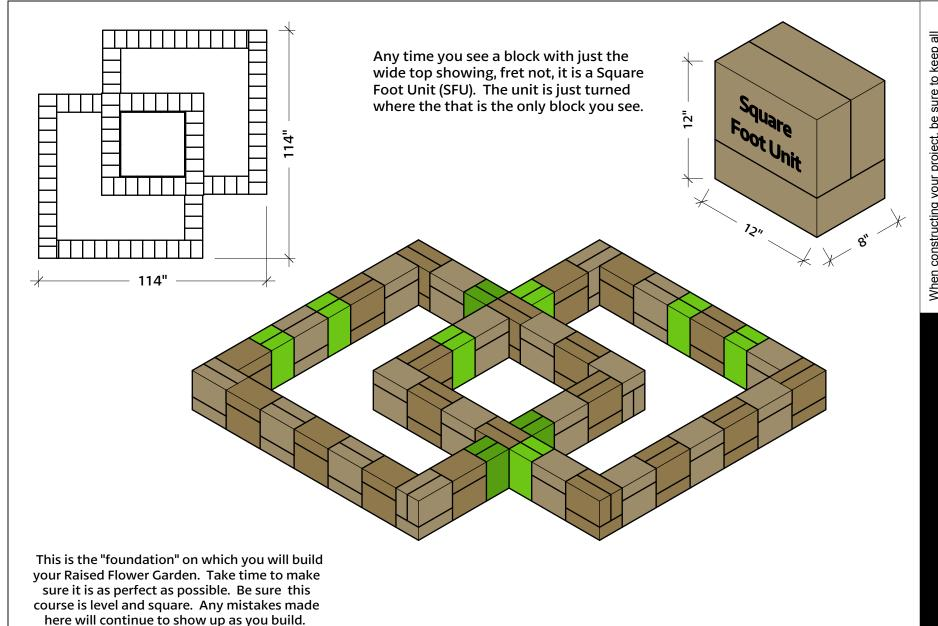
BUILD WITH DAKOTA

RGB-112Q

Raised Flower Garden

		REVISIONS		
		MM/DD/YY	REMARKS	
-	1	06/04/15	2 SKU and QR update	
	2	//		
	3	//		
	4	//		
	5	//		





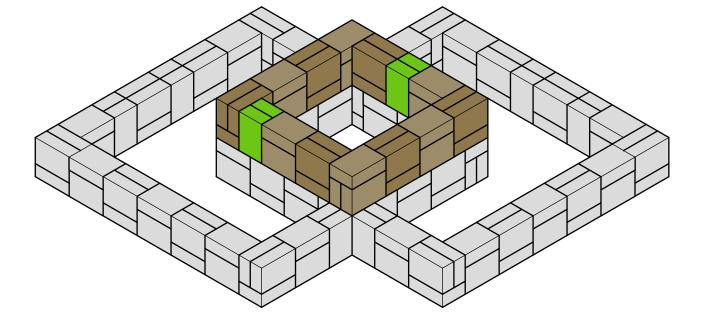
BUILD WITH DAKOTA

RGB-112Q

Raised Flower Garden

	REVISIONS		
		MM/DD/YY	REMARKS
_	1	06/04/15	2 SKU and QR update
	2	/	
	3	//	
	4	//	
	5	//	

01



When constructing your project, be sure to keep all blocks level, square, and plumb. Use a four foot level and check often. Starting on a level foundation is key. When gluing blocks together, be sure not to use too much adhesive - this will cause the blocks to "swim." A small bead is ideal.

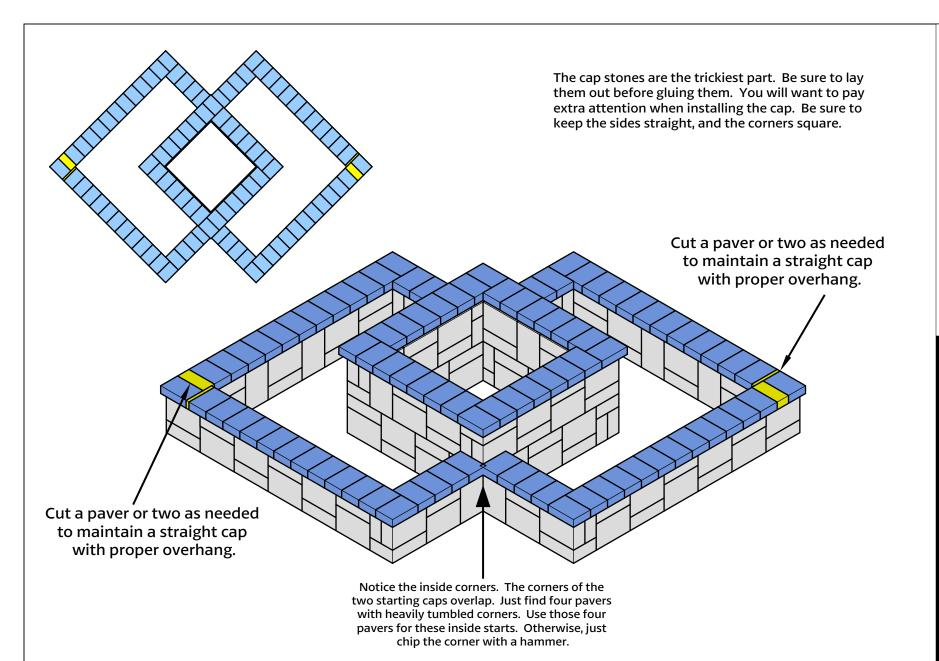
DAKOTA

RGB-112Q

Raised Flower Garden

	REVISIONS		
		MM/DD/YY	REMARKS
	1	06/04/15	2 SKU and QR update
	2	//	
	3	//	
	4	//	
	5	//	





BUILD WITH DAKOTA

RGB-112Q

Raised Flower Garden

	REVISIONS		
		MM/DD/YY	REMARKS
	1	06/04/15	2 SKU and QR update
	2	//	
	3	//	
	4	//	
	5	//	

03