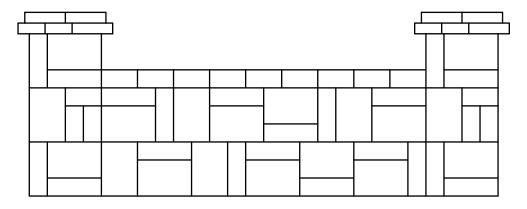


Dakota Stone™

Step by step instructions for assembling SWS-10416 on a prepared surface/base.

BUILD WITH DAKOTA All sizes in this document are approximate.



This set of instructions assumes you are building on a level grade on a level foundation.

When constructing your project, be sure to keep all blocks level, square, and plumb. Use a four foot level and check often. Starting on a level foundation is key. When gluing blocks together, be sure not to use too much adhesive - this will cause

Kota Stone red level and live land

### **Materials needed:**

93 Dakota Stone™ (4x8x12)

28 6x9 LedgeRock (10.2 sf)

6 Tubes Adhesive

### **Tools Needed:**

Dead Blow Hammer Caulk Gun 4 Foot Level Torpedo Level Square

# BUILD WITH DAKOTA

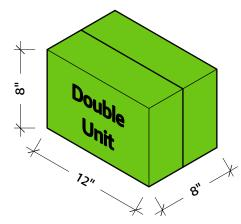
SWS-10416		REVISIONS		
3442-10 <del>4</del> 10		MM/DD/YY	REMARKS	
	1	06/04/15	2 SKU and QR update	
	2	//		
Seat Wall with Piers	3	//		
Scat Wall With Liers	4	//		
		//		

### All sizes in this document are approximate.

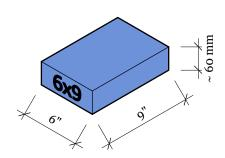
# Square Foot Unit

The "Square Foot Unit." consists of three block as shown. By rotating this unit (SFU) we are able to build quickly and easily while keeping bond lines broken up. These will always be shown in a tan color.

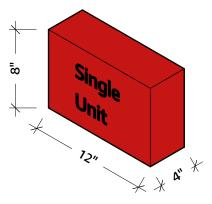
### **Unit Size Color Key**



Sometimes SFUs are broken up or can't be used. The Double Unit is the next preferred unit. Double Units are grouped for strength and speed in construction. They are always represented in green.



6" x 9" Ledge Rock paver. Great to use as a small cap. Always shown in light blue.



The Single Unit is the basis for all the construction, of course. When used in a single or non-standard configuration, you will see Dakota Stone™ depicted in red.

When constructing your project, be sure to keep all blocks level, square, and plumb. Use a four foot level and check often. Starting on a level foundation is key. When gluing blocks together, be sure not to use too much adhesive - this will cause

### BUILD WITH DAKOTA

### SWS-10416

**Seat Wall with Piers** 

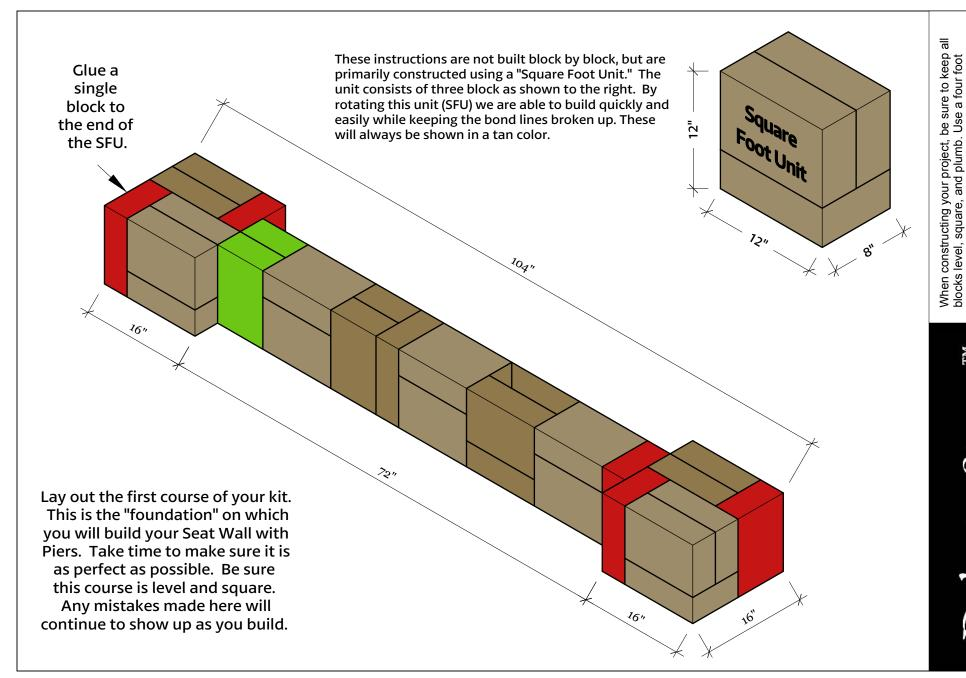
		REVISIONS
	MM/DD/YY	REMARKS
1	06/04/15	2 SKU and QR update
2	//	
3	//	
4	//	
5	//_	

KEY.



blocks together, be sive - this will cause

and check often. Starting on a level



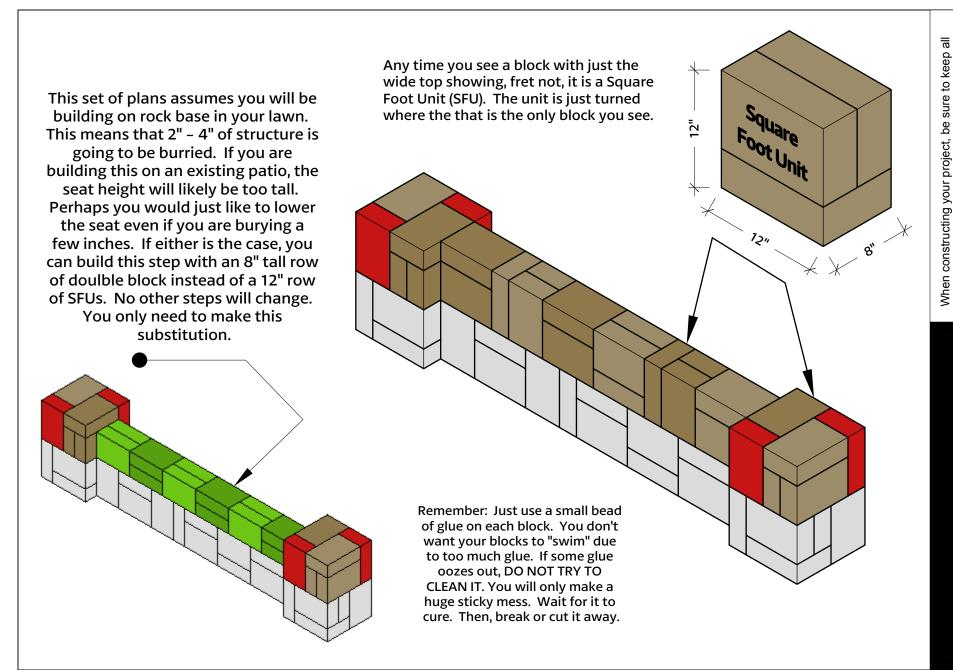
# BUILD WITH DAKOTA

Seat	Wall	with	Piers

			REVISIONS
		MM/DD/YY	REMARKS
-	1	06/04/15	2 SKU and QR update
	2	//	
	3	//	
	4	//	
	5	//	

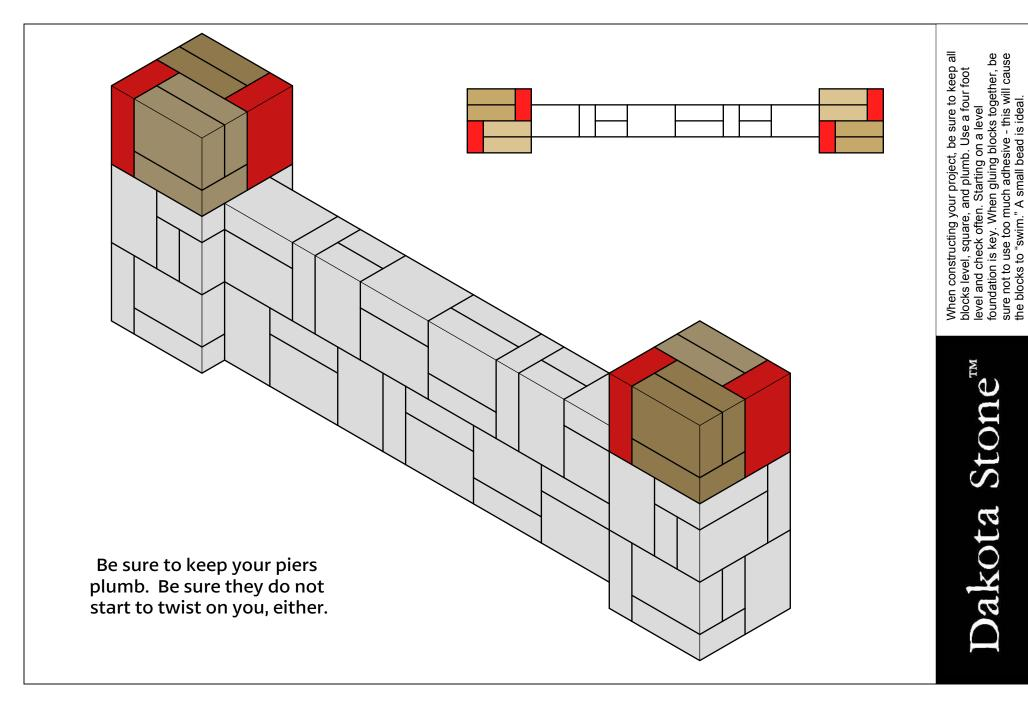
01





SWS-10416		REVISIONS		
3443-10-10		MM/DD/YY	REMARKS	
		06/04/15	2 SKU and QR update	
	2	//		
Seat Wall with Piers	3	//		
Scat Wall With Field	4	//		
		, ,		





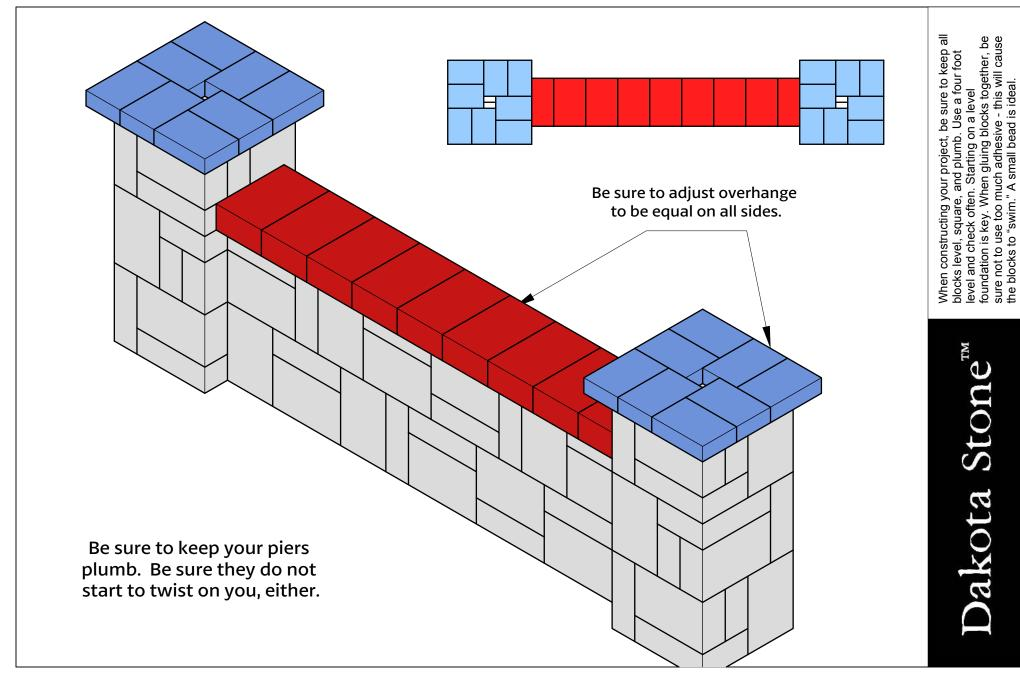
SWS-10416

**Seat Wall with Piers** 

			REVISIONS
		MM/DD/YY	REMARKS
_	1	06/04/15	2 SKU and QR update
	2	//	
	3	//	
	4	//	
	5	//	

03



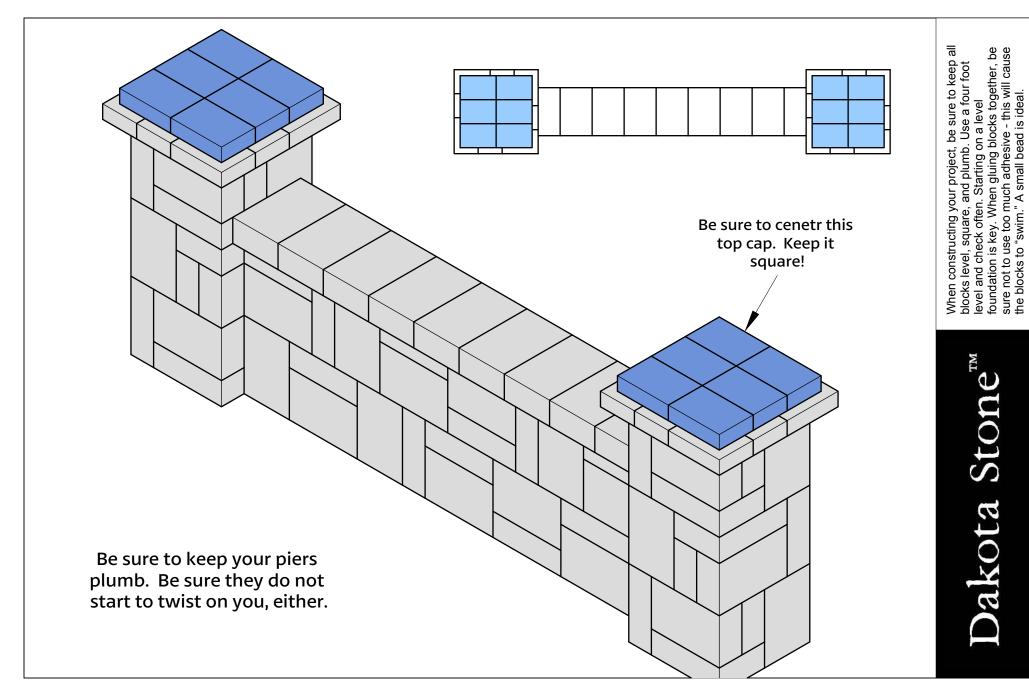


SWS-10416

**Seat Wall with Piers** 

		REVISIONS
	MM/DD/YY	REMARKS
1	06/04/15	2 SKU and QR update
2	//	
3	//	
4	//	
5	//	





SWS-10416

**Seat Wall with Piers** 

		REVISIONS
	MM/DD/YY	REMARKS
1	06/04/15	2 SKU and QR update
2	//	
3	//	
4	//	
5	//	

**05**