

SCULTURED STONE®

A BORAL® Brand





EXCELLENCE FROM TRADITION.

LEGACY FROM INNOVATION.

For more than half a century, Cultured Stone® has produced premium manufactured stone veneer, created by the finest master craftsman.

As we embrace the strong practices of excellence and artistry that define our heritage, we look ahead to create solutions that offer greater flexibility in design, meeting the design needs of today, and tomorrow.

Eleanor Roosevelt once said, "The future belongs to those who believe in the beauty of their dreams." We believe in offering products that help you achieve your dreams, beautifully.

You are not just a building professional, and these are not just products You are a visionary, and these are the tools with which you are able to shape your future. Bring incomparable design to reality through the finest manufactured stone veneer available in the industry. The past has shaped us, but the future is ours to define.

Grouse® Sculpted Ashlar 1/2" mortar joints

SCULPTED ASHLAR

HEIGHT 2 1/4" = 7 3/4" LENGTH 5 ½" – 20 ½" THICKNESS









PRO-FIT® TERRAIN™ LEDGESTONE

LENGTH 8", 12", 20"











PRO-FIT® MODERA™ LEDGESTONE

HEIGHT LENGTH 4" 8", 12", 20"

12", 20" 3/4", 1 1/4





Autumn Pro-Fit Ledgestone tight-fitted mortar joints

PRO-FIT® LEDGESTONE

HEIGHT 4" LENGTH 8", 12", 20"

THICKNE ½". 1 ½"





Black Mountain® Pro-Fit Alpine Ledgestone tight-fitted mortar joints


PRO-FIT® ALPINE LEDGESTONE

LENGTH 8", 12", 20"









HEWN STONE™

PLEASE NOTE: EACH SIZE IS SOLD SEPARATELY. MULTIPLE SIZES ARE SHOWN.

SIZE HEIGHT	LENGTH	THICKNESS	CORNER RETUI
308 3"		1 1/2"	
314 3"		1 1/2"	
514 5"		1 1/2"	3", 10"
522 5"		1 1/2"	3", 10"
ດລາ ດະ	22"	1 14"	













CORAL STONE

CORNER RETURNS 2 ½" – 8 ½"




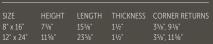


TEXTURED CAST-FIT®

 SIZE
 HEIGHT
 LENGTH
 THICKNESS
 CORNER RETURNS

 12" x 24"
 11%"
 23%"
 1½"
 3%", 11%"














COUNTRY LEDGESTONE









































Aspen Southern Ledgestone 1/2" mortar joints

SOUTHERN LEDGESTONE






















A FIRST IMPRESSION SET IN STONE.

a parting glimpse in the rearview mirror, the


Aspen Dressed Fieldstone 1/2" mortar joints

DRESSED FIELDSTONE













BLEND TO MIX, MATCH AND MESMERIZE.





Chardonnay Old Country Fieldstone 1/2" mortar joints

OLD COUNTRY FIELDSTONE









DEL MARE Ledgestone®

CORNER RETURNS 4" – 12"





CELEBRATING

THE SPACES IN BETWEEN.

While our gorgeous Cultured Stone veneers tend to be the center of attention, it's often the grouting styles in between that can really make a difference. Creating the right mortar joint for a project is a matter of choosing not only the perfect color, but also the right width—a choice that naturally affects the total square footage. And while a standard mortar joint is typically 1/2" in width, some stone textures allow for a dry stacked, tight-fitted joint to achieve a clean, tailored appearance.









ANCIENT VILLA LEDGESTONE™

CORNER RETURNS 4" – 12"









A PAST REMEMBERED.

A FUTURE IMAGINED.

Historically, artisan stonework has been used to dramatically define indoor settings—from prominent stacked-stone hearths to meticulously crafted mosaic floors. With Cultured Stone veneers, an exciting new era comes to life inside the home with cleverly designed interior creations that transform simple backsplashes, accent walls, columns and fireplaces into stunning works of timeless art.







Chardonnay Cobblefield 1/2" mortar joints



COBBLEFIELD®











LIMESTONE

















FALL IN LOVE WITH OUTDOOR LIVING.

If home is where the heart is, your outdoor space is where the real love affair is waiting to unfold. Think of it-a canvas of possibilities waiting to be designed and enjoyed with a gorgeous stone fireplace, a dramatic fountain or even an entire outdoor room. With Cultured Stone veneers serving as the backdrop, even the simplest outdoor activities become unforgettable moments all day long and deep into a moonlit night.





EUROPEAN CASTLE STONE





ROCKFACE

DRYSTACK LEDGESTONE PANEL

LENGTH 20", 24"

CORNER RETURNS 4 1/4", 8 1/4", 12 1/4"










RIVER ROCK










STREAM STONE

CORNER RETURNS 4" – 9 ½4"







CULTURED BRICK® VENEER

HEIGHT
Used Brick 2% - 25%
Handmade Brick 2¾










CREATING THE

ULTIMATE IMPULSE BUY.

Today's savvy consumer wants more than a product when they're out shopping—they also want a memorable experience. With Cultured Stone veneers, a storefront, restaurant or hotel is sending a subtle but significant message about what their patrons can expect the moment they step inside. From chic and sophisticated to warm and inviting, Cultured Stone exteriors communicate just how special the interior experience will be.











ELECTRICAL BOX: LARGE LIGHT FIXTURE Gray (shown), Nightfall™, Sable, Taupe



KEYSTONE
Champagne, Gray, Nightfall™,
Sable, Taupe (shown)
5 ½" × 8" × 10" × 1 7/8"



ELECTRICAL BOX: STANDARD LIGHT FIXTURE Gray, NightfallTM, Sable (shown), Taupe 8" x 10" x 1 ³/₄"

TRIM STONE

Champagne, Gray (shown), Nightfall™, Sable, Taupe 6" x 8" x 1 7/8"



ELECTRICAL BOX: SINGLE RECEPTACLE Gray, NightfallTM, Sable, Taupe (shown) 6" x 8" x 1 ³/₄"



TUSCAN LINTEL
Champagne, Gray, Nightfall™, Sable
(shown), Taupe
6" x 22" x 2 %"

CULTURED TRANSITIONS

ARCHITECTURAL STONE TRIM





CAST-FIT® WATERTABLE/SILL Carbon (shown), French Gray™, Intaglio, Parchment™, Vellum 2 ½" x 18" x 3"



FLAGSTONE PIER CAP Champagne (shown), Gray, Nightfall™, Sable, Taupe 24" x 24", 32" x 32" 2 ½" − 4 ½" thickness at peak



FLAGSTONE SLOPED WALL CAP Champagne, Gray, NightfallTM, Sable (shown), Taupe 12" x 20", 16" x 20" 2" - 2 3/4" thickness at peak



FLAT TEXTURED CAPSTONES*
Champagne, Gray (shown),
Nightfall™, Sable, Taupe
10" x 20", 12" x 20"
2" thickness



HEARTHSTONE Blond, Chardonnay (shown), Cream, Gray, Marsh, Nightfall™, Sable 19" x 20" x 1 ¾"

CULTURED TRANSITIONS

CAPSTONES & HEARTHSTONES

TRIM AND CAPSTONE COLORS



Champagne

Gray



Nightfall™





Sable Taupe

HEARTHSTONE COLORS



Blond











CAST-FIT® WATERTABLE/SILL COLORS











Sable

Dimensions listed are nominal. Please check the actual product size to ensure the right fit for your application.

Note: Flat Textured Capstones can be used for fireplace hearths. Hearthstones are not suitable for foot traffic.

COORDINATING COLOR GUIDE

ANCIENT VILLA LEDGESTONE™ CHIANTI					HEARTHSTONES
CHIANTI			DEL MARE LEDGESTONE®		
CHIANTI	FRENCH GRAY™, TAUPE	BLOND, MARSH	BLACK ISLE™	NIGHTFALL™	GRAY, NIGHTFALL™
PALISADES	CARBON, FRENCH GRAY™, GRAY, SABLE, TAUPE	GRAY, MARSH, SABLE	BURNT OCHRE	FRENCH GRAY™, SABLE, TAUPE	BLOND, MARSH, SABLE
SEVILLA™	FRENCH GRAY™, SABLE, TAUPE	CHARDONNAY, MARSH, SABLE	PALERMO	FRENCH GRAY™, SABLE, TAUPE	BLOND, MARSH, SABLE
SOLSTICE	FRENCH GRAY™, GRAY, TAUPE	GRAY, MARSH	DRESSED FIELDSTONE		
UMBER CREEK	NIGHTFALL™, SABLE, TAUPE	MARSH, NIGHTFALL™, SABLE	ASPEN	FRENCH GRAY™, TAUPE	GRAY, MARSH
CAST-FIT®			BUCKS COUNTY	FRENCH GRAY™, GRAY, TAUPE	GRAY, MARSH
CARBON	CARBON, GRAY, INTAGLIO	GRAY	CHARDONNAY	FRENCH GRAY™, TAUPE	CHARDONNAY, MARSH
FRENCH GRAY™	FRENCH GRAY™, TAUPE	MARSH	ECHO RIDGE®	CARBON, GRAY, INTAGLIO, NIGHTFALL™	GRAY, NIGHTFALL™
PARCHMENT™	CHAMPAGNE, PARCHMENT™	CREAM	CEVILLA N		CHARDONNAY MARCH CARLE
CULTURED® BRICK®			SEVILLA™	FRENCH GRAY™, SABLE, TAUPE	CHARDONNAY, MARSH, SABLE
ANTIQUE RED USED BRICK	FRENCH GRAY™, TAUPE	CHARDONNAY, MARSH	WOLF CREEK®	FRENCH GRAY™, NIGHTFALL™,	MARSH, NIGHTFALL™, SABLE
HIGH DESERT USED BRICK	FRENCH GRAY™, TAUPE	CHARDONNAY, MARSH		SABLE, TAUPE	
CANVAS™ HANDMADE BRICK	FRENCH GRAY™, TAUPE	CHARDONNAY, MARSH	DRYSTACK LEDGESTONE PANEL		
CARBON HANDMADE BRICK	CARBON, GRAY, INTAGLIO	GRAY	HIGH PLAINS™	CHAMPAGNE, PARCHMENT™	CREAM
MOROCCAN SAND	FRENCH GRAY", TAUPE	CHARDONNAY, MARSH	MELROSE™	CHAMPAGNE, PARCHMENT™ TAUPE	
HANDMADE BRICK	TREMETI GRAF , TAUFE	CIMADONNAI, MARSH	RUBICON™	GRAY, NIGHTFALL™	GRAY, NIGHTFALL™
TITANIUM [™]	FRENCH GRAY™, TAUPE	CHARDONNAY, MARSH	EUROPEAN CASTLE STONE		
HANDMADE BRICK			BUCKS COUNTY	FRENCH GRAY™, GRAY, TAUPE	GRAY, MARSH
COBBLEFIELD®	EDENCH CDAYN TAHDE	CHARDONNAY MARCH	CHARDONNAY	FRENCH GRAY™, TAUPE	CHARDONNAY, MARSH
CHARDONNAY	FRENCH GRAY™, TAUPE	CHARDONNAY, MARSH	HEWN STONE	CHAMPACNE	CDEAN
DESERT BLEND®	FRENCH GRAY™, SABLE, TAUPE	BLOND, MARSH, SABLE GRAY, NIGHTFALL™	ARCTIC	CHAMPAGNE VELLUM	CREAM
ECHO RIDGE®	CARBON, GRAY, INTAGLIO, NIGHTFALL™		FOUNDATION SPAN	CARBON, FRENCH GRAY™	GRAY
GRAY	GRAY, INTAGLIO	GRAY	TALUS		CREAM, MARSH
SAN FRANCISCO	FRENCH GRAY™, GRAY,	GRAY, NIGHTFALL™	LIMESTONE	CARBON, INTAGLIO, VELLUM	CREAM, MARSH
	NIGHTFALL™, TAUPE		BUCKS COUNTY	FRENCH GRAY™, GRAY, TAUPE	GRAY, MARSH
TEXAS CREAM	CHAMPAGNE, PARCHMENT™	CREAM	CHARDONNAY	FRENCH GRAY™, TAUPE	CHARDONNAY, MARSH
CORAL STONE	CHAMPACNE DARGUMENT®	CDEAN	GOLDEN BUCKEYE	TAUPE	MARSH
FOSSIL REEF	CHAMPAGNE, PARCHMENT™	CREAM	SUEDE	FRENCH GRAY™, GRAY, INTAGLIO,	
COUNTRY LEDGESTONE ASHFALL	FRENCH GRAY™, GRAY, INTAGLIO,	GRAY, MARSH		TAUPE	
ASHIALL	TAUPE	GRAT, MARSH	OLD COUNTRY FIELDSTONE		
ASPEN	FRENCH GRAY™, TAUPE	GRAY, MARSH	CHARDONNAY	FRENCH GRAY™, TAUPE	CHARDONNAY, MARSH
BLACK RUNDLE	GRAY, NIGHTFALL™	GRAY, NIGHTFALL™	COASTAL FOG	CHAMPAGNE, PARCHMENT™, TAUPE	BLOND, CREAM, MARSH
BUCKS COUNTY	FRENCH GRAY™, GRAY, TAUPE	GRAY, MARSH	ECHO RIDGE®	CARBON, GRAY, INTAGLIO,	GRAY, NIGHTFALL™
CARAMEL	FRENCH GRAY™, TAUPE	BLOND, MARSH	ECHO MIDGE	NIGHTFALL™	dial, Midilifate
CHARDONNAY	FRENCH GRAY™, TAUPE	CHARDONNAY, MARSH	TUDOR	GRAY, NIGHTFALL™	GRAY, NIGHTFALL™
ECHO RIDGE®	CARBON, GRAY, INTAGLIO,	GRAY, NIGHTFALL™	PRO-FIT® ALPINE LEDGESTONE		
ELICALVATUS		CHARDONNAY MARCH	BLACK MOUNTAIN®	GRAY, INTAGLIO, NIGHTFALL™	GRAY, NIGHTFALL™
EUCALYPTUS CRAND MESA	FRENCH GRAY™, GRAY, TAUPE	CHARDONNAY, MARSH	BLACK RUNDLE	GRAY, NIGHTFALL™	GRAY, NIGHTFALL™
GRAND MESA GUNNISON™	TAUPE	MARSH GRAY, NIGHTFALL™	CHARDONNAY	FRENCH GRAY™, TAUPE	CHARDONNAY, MARSH
	GRAY, NIGHTFALL™ FRENCH GRAY™, TAUPE		— DARK RIDGE™	GRAY, NIGHTFALL™	GRAY, NIGHTFALL™
MOJAVE RED ROCK	FRENCH GRAY , TAUPE	CHARDONNAY, MARSH	ECHO RIDGE®	CARBON, GRAY, INTAGLIO, NIGHTFALL™	GRAY, NIGHTFALL™
SEVILLA**	FRENCH GRAY", SABLE, TAUPE	CHARDONNAY, MARSH, SABLE	SUMMIT PEAK	FRENCH GRAY™, TAUPE, VELLUM	GRAY, MARSH
SKYLINE	FRENCH GRAY™, GRAY, INTAGLIO,		PHEASANT	CARBON, GRAY	GRAY
on citte	TAUPE	GRAY, MARSH	UMBER CREEK	FRENCH GRAY™, NIGHTFALL™,	MARSH, NIGHTFALL™, SABLE
UMBER CREEK	FRENCH GRAY™, NIGHTFALL™, SABLE, TAUPE	MARSH, NIGHTFALL™, SABLE	WINTERHAVEN™	SABLE, TAUPE CHAMPAGNE, PARCHMENT™,	CREAM
			WINTER THATEIN	VELLUM	CITEAM
WHEATON [™]	CHAMPAGNE, PARCHMENT™	CREAM		VLLLOM	
	CHAMPAGNE, PARCHMENT™ CHAMPAGNE, PARCHMENT™	CREAM		VELLOM	


	ACCESSORIES	HEARTHSTONES
PRO-FIT® LEDGESTONE		
AUTUMN	FRENCH GRAY™, TAUPE	BLOND, MARSH
GRAY	GRAY, INTAGLIO	GRAY
MOJAVE	FRENCH GRAY™, TAUPE	BLOND, MARSH
PLATINUM	CHAMPAGNE, GRAY, PARCHMENT™	CREAM, GRAY
SHALE	FRENCH GRAY™, GRAY, INTAGLIO, TAUPE	GRAY, MARSH
SOUTHWEST BLEND	CHAMPAGNE, PARCHMENT™	CREAM, BLOND
PRO-FIT® MODERA LEDGESTONE		
CARBON	CARBON	GRAY, NIGHTFALL™
INTAGLIO	INTAGLIO	GRAY, MARSH
VELLUM	VELLUM	CREAM
PRO-FIT® TERRAIN™ LEDGESTON	E	
ARCADIA	CARBON, GRAY	GRAY
ARCTIC	CHAMPAGNE	CREAM
ETHOS	INTAGLIO	CREAM, MARSH
TREK	NIGHTFALL™	NIGHTFALL™
RIVER ROCK		
EARTH BLEND	TAUPE	BLOND, MARSH
LAKE TAHOE	GRAY, TAUPE	GRAY
LAKESHORE	TAUPE	BLOND, CREAM, MARSH
ROCKFACE		
BUCKS COUNTY	FRENCH GRAY™, GRAY, TAUPE	GRAY, MARSH

	ACCESSORIES	HEARTHSTONES
SOUTHERN LEDGESTONE		
ASPEN	FRENCH GRAY™, TAUPE	GRAY, MARSH
BUCKS COUNTY	FRENCH GRAY™, GRAY, TAUPE	GRAY, MARSH
CHARDONNAY	FRENCH GRAY™, TAUPE	CHARDONNAY, MARSH
ECHO RIDGE®	CARBON, GRAY, INTAGLIO, NIGHTFALL™	GRAY, NIGHTFALL™
FOG	GRAY, TAUPE	CREAM, GRAY
GRAY	GRAY, INTAGLIO	GRAY
RUSTIC	TAUPE	BLOND, MARSH
WOLF CREEK®	FRENCH GRAY™, NIGHTFALL™, SABLE, TAUPE	MARSH, NIGHTFALL™, SABLE
SCULPTED ASHLAR		
ECHO RIDGE®	CARBON, GRAY, INTAGLIO, NIGHTFALL™	GRAY, NIGHTFALL™
SILVER SHORE	CHAMPAGNE, VELLUM	CREAM
GROUSE	CHAMPAGNE, VELLUM, TAUPE, FRENCH GRAY™	CREAM, MARSH
FERROUS	CARBON, NIGHTFALL™, SABLE	NIGHTFALL, SABLE
STREAM STONE		
SPRING	GRAY, TAUPE	GRAY, MARSH
SUMMER	CHAMPAGNE, TAUPE	BLOND, MARSH
TEXTURED CAST-FIT®		
STANHOPE TM	GRAY, FRENCH GRAY™, SABLE	GRAY, SABLE

STONE VENEER DIMENSIONS*

	HEIGHT	LENGTH	THICKNESS	CORNER RETURNS
ASHLAR				
CAST-FIT® 8" x 16"	7 5/8"	15 5/8"	1 1/2"	3 5/8", 9 1/8"
CAST-FIT® 12" x 24"	11 5/8"	23 5/8"	1 1/2"	3 5/8", 11 5/8"
TEXTURED CAST-FIT® 12" x 24"	11 ⁵ /s"	23 5/8"	1 1/2"	3 5/8", 11 5/8"
BRICK				
HANDMADE CULTURED BRICK®	2 3/4"	8 3/16"	3/4"	3 5/8", 8 1/4"
USED BRICK	2 3/8" - 2 5/8"	7 7/8" - 8 1/8"	3/4"	4", 8"
FIELD				
DRESSED FIELDSTONE	2 1/2" - 14"	4" - 22"	1 1/4" - 2 5/8"	4" - 12"
OLD COUNTRY FIELDSTONE	1 1/2" - 10"	4" - 16 1/2"	1" - 2 5/8"	4" - 12"
LEDGE				
ANCIENT VILLA LEDGESTONE™	2" - 12"	5" - 16"	1 1/4" - 1 3/4"	4" - 12"
COUNTRY LEDGESTONE	$1^{1/2}$ " - $6^{1/2}$ "	4 1/4" - 22"	$1^{1}/s$ " - $2^{3}/s$ "	4" - 12"
DEL MARE LEDGESTONE®	1" - 9 1/4"	4 1/2" - 16"	$^{3}/_{4}$ " - 1 $^{3}/_{4}$ "	4" - 12"
DRYSTACK LEDGESTONE PANEL	6"	20", 24"	1" - 2 1/2"	4 1/4", 8 1/4", 12 1/4"
PRO-FIT® ALPINE LEDGESTONE	4"	8", 12", 20"	$^{3}/_{4}$ " - 2 $^{1}/_{4}$ "	4", 8", 12"
PRO-FIT® LEDGESTONE	4"	8", 12", 20"	1/2" - 1 1/2"	4", 8", 12"
PRO-FIT® MODERA™ LEDGESTONE	4"	8", 12", 20"	3/4", 1 1/4", 1 3/4"	4", 8", 12"
PRO-FIT® TERRAIN™ LEDGESTONE	4"	8", 12", 20"	3/4", 1 1/4", 1 3/4"	4", 8", 12"
SOUTHERN LEDGESTONE	1/2" - 6"	4" - 20"	1" - 2 5/8"	4" - 12"

	HEIGHT	LENGTH	THICKNESS	CORNER RETURNS
RANDOM ASHLAR				
COBBLEFIELD®	2" - 8"	4" - 20"	1" - 2 5/8"	3" - 12"
CORAL STONE	4" - 12"	4" - 16"	1" - 1 1/4"	2 1/2" - 8 1/2"
EUROPEAN CASTLE STONE	2" - 12"	4" - 16"	1 3/8" - 1 5/8"	4" - 12"
HEWN STONE™ 308	3"	8"	1 1/2"	3*, 7*
HEWN STONE™ 314	3"	14"	1 1/2"	3*, 7*
HEWN STONE™ 514	5*	14"	1 1/2"	3", 10"
HEWN STONE™ 522	5*	22"	1 1/2"	3", 10"
HEWN STONE™ 822	8*	22"	1 1/2"	3", 10"
LIMESTONE	1 1/4" - 6"	4° - 16 $^{3}/_{4}^{\circ}$	1 1/2" - 2 5/8"	4" - 11"
ROCKFACE	4" - 12"	4" - 16"	1" - 2 5/8"	7" - 11 3/4"
SCULPTED ASHLAR	$2^{1/4}$ - $7^{3/4}$	$5^{1/2}$ " - $20^{1/2}$ "	1" - 2"	4", 7", 10"
ROUNDED				
RIVER ROCK	2" - 14"	2" - 14"	1" - 2 5/8"	3" - 12"
STREAM STONE	2" - 12"	2" - 12"	1 1/2" - 3 1/2"	4" - 9 1/4"




THE ART

OF RENEWAL

We strive to meet today's building needs without compromising the future. Cultured Stone veneers are designed to not only beautify spaces but also take care of our shared environment along the way. To that end, our closed-loop recycling system allows us to reuse water during manufacturing, which proves especially important in California's drought-prone environment.

Cultured Stone veneer products contain an average of 58% recycled content.











FROM CHESTER TO NAPA.

(AND EVERYWHERE IN BETWEEN.)

While the heart of Cultured Stone operations can be found in Roswell, Georgia, the lungs that breathe life into our work can be found in our two plants. Strategic locations in Napa, California, and Chester, South Carolina, have allowed us to create one of the largest distribution footprints in the US and Canada and globally into Europe, Asia and Australia. For the builders who rely on easy access to our materials, this convenient presence provides an invaluable resource.

The skilled hands of our masters at both plants make it possible for Cultured Stone to offer quality stone products that are proudly made in America.

WARRANTY

50-YEAR TRANSFERRABLE EXPRESS LIMITED WARRANTY

Cultured Stone* manufactured stone veneer products carry a 50-year transferrable express limited warranty subject to the terms of the warranty. The warranty is limited, in manufacturer's sole discretion, to either (i) repair or replacement of covered, nonconforming products or (ii) a refund of the price paid for such products. Labor costs for removal or installation of such products are not covered under the warranty. The warranty may be transferred to subsequent purchasers of the applicable home or building subject to the transferability and coverage terms set forth within the warranty.

Complete warranty information is available on request.

INSTALLATION

Cultured Stone veneer can be used on most structurally sound wall surfaces. It is light weight and quick adhesion allows for fast, easy installation without additional footings or wall ties. Each piece of Cultured Stone veneer is applied individually with Type N or Type S mortar and attaches permanently to the wall surface

BE SURE TO READ THE CULTURED STONE FULL DETAILED INSTALLATION INSTRUCTIONS. GET A COPY FROM YOUR CULTURED STONE® DEALER, AT
WWW.CULTUREDSTONE.COM OR BY CALLING 1.800.255.1727.

THE NATIONAL CONCRETE MASONRY ASSOCIATION OFFERS A WEALTH OF INFORMATION AT WWW.MASONRYVENEER.COM.

MAINTENANCE

Cultured Stone and Cultured Brick veneers are virtually maintenance-free. If required, lightly wash to remove dust or dirt. Do not sandblast or wash with acid, abrasives or hi-pressure water. Damaged or graffiti-marred stones can be removed and replaced with matching materials.

*See actual warranty at www.culturedstone.com. Overhead, horizonta or sloped applications are not included in our building code evaluation reports or acceptances. These applications often require special approval/inspections by local building inspectors. Contact your architect or engineer for assistance designing these installations.

TECHNICAL DATA

Cultured Stone products are engineered to meet or exceed the specifications set by building code officials

Unit Weight is approximately 8-12 lb/ft² (39-58 kg/m²) but not more than 15 lb/ft² (72 kg/m²)

Thickness 1 3/4" average. May vary depending on choice of texture.

Colorfast Colors become an integral part of the stone during casting. Existing applications show no undesirable change in color after years of weathering.

Noncombustible/Surface Burning Characteristics

UL tested and listed. Cultured Stone products tested
out with zero flame spread, zero smoke development

Technical Support Complete copies of Cultured Stone research reports, approvals, tests, listings or acceptances conducted by independent testing agencies are available on request. Cultured Stone products meet or exceed all ICC-ES Acceptance Criteria #51, requirements for pre-case stone veneer.

Other manufacturers who claim to produce equivalent products should be asked to provide documentation of claims.





WE ARE CULTURED STONE

Born from great partnerships, Cultured Stone is a family affair. Rooted in our commitment to quality, a long-standing history of working closely with distributing partners, developing new products, textures and colors together - from the Southeast to the Pacific Northwest, we are Cultured Stone.



SCULTURED STONE.

ORIGINALITY

NEVER GOES OUT OF STYLE.

From cast to model, the entire Cultured Stone veneer production process is very much hands-on—down to the trademark CSV® (Cultured Stone Veneer) stamp that has been hand-applied since 1962, to each and every stone we craft. Only genuine Cultured Stone products have a CSV® indicia embossed on the edge, guaranteeing that you're getting the original, proven and preferred brand. After all, a master's touch is all in the detail.

Explore the endless possibilities of building with Cultured Stone veneer products by visiting our website at www.culturedstone.com. For more detailed information, please call 1.800.255.1727.





The product colors you see are as accurate as current photography and printing techniques allow. We suggest you look at product samples before you select colors.

© 2020 Cultured Stone